



QUALITY PLUMBING FIXTURES SINCE 1895





FULL LINE %

















To Our Valued Customers:

Since 1895, Central Brass Company has had a single goal: To produce fittings of the highest quality and value for the wholesale plumbing industry. Today, Central Brass Company remains dedicated to this core mission. Our state of the art factory and production methods enable us to set the industry standard for quality, performance and shipping. Finished goods ship from our distribution center in La Vergne, TN, providing rapid turnaround time within the 48 contiguous states.

How To Order:	Need Information:			
Simply Fax or Email your order:	Visit centralbrass.com to view			
Fax Order Number: 1 (800) 338-9414	Product catalogInstallation instruction sheets			
Email: sales@centralbrass.com	 Illustrated parts breakdowns Specifications Trouble shooting tips 			

California Title 20 Water-Efficiency Standards

Effective January 1st, 2016 all faucets shipping to the state of California will require the following low-flow water efficiency standards:

When placing orders shipping to the state of California you will need to specify the appropriate flow rate following the item number for products that fall in the below categories. See examples below:

Residential Lavatory Faucet: 1177-A-E1.2 Public Lavatory Faucet: 3127-12AN1-E0.5

Plumbing Fixtures	Maximum Rate
Kitchen	1.8 gpm
Residential Lavatory Faucet:	1.2 gpm
Public Lavatory Faucet:	0.5 gpm
Showerheads:	2.5 gpm

Please note: Central Brass kitchen faucets and showerheads meet the new 20 Water-Efficiency Standards.





IAPMO Listed File# N-5814



IAPMO Listed File# 6060



IAPMO Listed File# 6260

TABLE OF CONTENTS

SECTION	PRODUCTS	PAGE
	LIST PRICE INDEX	 6
1	KITCHEN FAUCETS	 14
2	LAVATORY FAUCETS	 23
3	SINGLE BASIN FAUCETS	 27
4	TUB & SHOWER SETS	 28
5	TUB & SHOWER TRIM KITS	 35
6	TUB & SHOWER SPECIALTY PRODUCTS	 37
7	BATH DRAINS	 41
8	BATH DRAIN TRIM KITS	 43
9	BAR FAUCETS	 44
10	GLASS FILLERS	 49
11	LAUNDRY FAUCETS	 50
12	SERVICE SINK FAUCETS	 52
13	BUBBLER HEADS / DRINKING FAUCETS	 54
14	SINGLE HOLE WALLMOUNTS	 57
15	SELF-CLOSING WALLMOUNTS / STOPS	 58
16	SPECIALTY VALVES	 60
17	LAWN FAUCETS	 61
18	SHAMPOO FAUCETS	 62
19	SENSOR FAUCETS	 63
20	ACCESSORIES	 65
21	SPOUT CHART	 68
22	HANDLE CHART	 71
23	PARTS	 74

ITEM#	PAGE	PCS/ CS	LIST PRICE	ITEM#	PAGE	PCS/ CS	LIST PRICE	ITEM#	PAGE	PCS/ CS	LIST PRICE
0005-H1/2P	57	6	\$60.50	0047-TH	20	6	\$124.15	0048-UA3-Q	21	6	\$156.80
0006-H1/2C	57	6	\$44.00	0047-TH1	20	6	\$133.15	0048-UA4	21	6	\$155.50
0006-H1/2H	57	6	\$44.00	0047-TKRA	20	6	\$157.65	0048-UA4-Q	21	6	\$157.30
0007-1/2	57	6	\$52.50	0047-TKSA	20	6	\$158.15	0048-UA6	21	6	\$156.00
0007-H1/2	57	6	\$55.00	0047-UA	20	6	\$125.00	0048-UAEL	21	6	\$171.00
0009-H1/2C	57	6	\$37.50	0047-UA1	20	6	\$134.00	0048-UAELS	21	6	\$165.80
0009-H1/2H	57	6	\$37.50	0047-UA1-Q	20	6	\$135.80	0048-UA-Q	21	6	\$141.80
0031-H1/2C	58	6	\$80.20	0047-UA2	20	6	\$139.00	0050-SRC	52	6	\$169.00
0031-H1/2H	58	6	\$80.20	0047-UA3	20	6	\$140.00	0050-SRC-QI	52	6	\$191.50
0031-H1/2P	58	6	\$80.20	0047-UA3EL	20	6	\$171.00	0050-TRC	52	6	\$164.00
0033-1/2CV-02	58	6	\$110.00	0047-UA3ELS	20	6	\$165.80	0050-URC	52	6	\$153.50
0033-1/2HV-02	58	6	\$110.00	0047-UA3-Q	20	6	\$141.80	0050-URC-QI	52	6	\$176.00
0033-1/2PV-02	58	6	\$110.00	0047-UA4	20	6	\$140.50	0050-YRC	52	6	\$199.50
0033-H1/2C	58	6	\$85.20	0047-UA4ELS	20	6	\$166.30	0051-SRC	52	6	\$142.00
0033-H1/2H	58	6	\$85.20	0047-UA4-Q	20	6	\$142.30	0051-TRC	52	6	\$137.00
0033-H1/2P	58	6	\$85.20	0047-UA6	20	6	\$141.00	0051-URC	52	6	\$126.50
0045-A	20	6	\$226.50	0047-UAELS	20	6	\$150.80	0051-URCEL	52	6	\$157.50
0045-A1	20	6	\$235.50	0047-UA-Q	20	6	\$126.80	0051-URCELS	52	6	\$152.30
0045-A2	20	6	\$240.50	0047-UGRA	20	6	\$140.50	0054-SELS-QI	53	6	\$276.30
0045-A3	20	6	\$241.50	0047-UGRAELS	20	6	\$166.30	0054-S-Q	52	6	\$205.50
0045-GSA	20	6	\$242.00	0047-UGSA	20	6	\$140.50	0054-SRC-Q	52	6	\$184.50
0045-GSA	20	6	\$235.00	0047-UGSAEL	20	6	\$140.50	0054-SRC-Q	52	6	\$184.50
0046-A1	21	6	\$233.00	0047-UGSAELS	22	6	\$166.30	0054-UEL-QI	52	6	\$197.50
0046-A2	21	6	\$249.00				,	0054-UELRC-Q		6	
0046-A3	21	6		0047-UGSAELS-Q	20	6	\$168.10		52		\$200.00
	_	6	\$250.00	0047-UH	20	6	\$126.30	0054-UELS-QI	53	6	\$260.80
0046-A4 0047-SA	21	6	\$250.50 \$122.85	0047-UH1	20	6	\$135.30	0054-UELSRC-Q	52	6	\$194.80
0047-SA1	20		,	0047-UH3	20	6	\$141.30	0054-U-Q	52	6	\$190.00
	20	6	\$131.85	0047-UKSA	20	6	\$160.30	0054-U-QI	52	6	\$235.00
0047-SA2	20	6	\$131.85	0047-UKSA-Q	20	6	\$162.10	0054-URC-Q	52	6	\$169.00
0047-SA3	20	6	\$137.85	0048-SA	21	6	\$142.00	0054-URC-QI	52	6	\$182.00
0047-SA4	20	6	\$138.35	0048-SA1	21	6	\$151.00	0054-YELRC-Q	52	6	\$246.00
0047-SA9	20	6	\$144.15	0048-SA2	21	6	\$156.00	0054-YELSRC-Q	52	6	\$240.80
0047-SA-Q	20	6	\$124.65	0048-SA3	21	6	\$157.00	0054-YRC-Q	52	6	\$215.00
0047-SGRAEL	20	6	\$169.35	0048-SA4	21	6	\$157.50	0054-YRC-QI	52	6	\$228.00
0047-SGSA	20	6	\$138.35	0048-TA	21	6	\$130.00	0072-GSAEL-Q	18	6	\$178.50
0047-SKSA	20	6	\$158.15	0048-TA1	21	6	\$139.00	0072-GSAELS-Q	18	6	\$173.25
0047-TA	20	6	\$122.85	0048-TA1-Q	21	6	\$140.80	0084-A	45	6	\$96.00
0047-TA1	20	6	\$131.85	0048-TA2	21	6	\$144.00	0084-A1	45	6	\$105.00
0047-TA1ELS	20	6	\$157.65	0048-TA3	21	6	\$145.00	0084-A2	45	6	\$110.00
0047-TA1-Q	20	6	\$133.65	0048-TA4	21	6	\$145.50	0084-A2ELS-Q	45	6	\$137.60
0047-TA2	20	6	\$136.85	0048-TA4ELS	21	6	\$171.30	0084-A3	45	6	\$111.00
0047-TA3	20	6	\$137.85	0048-TA6	21	6	\$146.00	0084-A4	45	6	\$111.50
0047-TA4	20	6	\$138.35	0048-TA9	21	6	\$151.30	0084-A6	45	6	\$112.00
0047-TA4EL	20	6	\$169.35	0048-TA-Q	21	6	\$131.80	0084-A8	45	6	\$139.30
0047-TA4-Q	20	6	\$140.15	0048-TH4	21	6	\$146.80	0084-A8ELS	45	6	\$165.10
0047-TA9	20	6	\$144.15	0048-UA	21	6	\$140.00	0084-AEL	45	6	\$127.00
0047-TAELS	20	6	\$148.65	0048-UA1	21	6	\$149.00	0084-AELS	45	6	\$121.80
0047-TGRA	20	6	\$138.35	0048-UA1ELS	21	6	\$174.80	0084-GRA	45	6	\$111.50
0047-TGSA	20	6	\$138.35	0048-UA2	21	6	\$154.00	0084-GRAELS	45	6	\$137.30
0047-TGSAEL	22	6	\$169.35	0048-UA3	21	6	\$155.00	0084-GSA	44	6	\$111.50
0047-TGSAELS	22	6	\$164.15	0048-UA3ELS	21	6	\$180.80	0084-GSAEL	44	6	\$142.50

Prices Effective December 2015 12/2015

ITEM#	PAGE	PCS/ CS	LIST PRICE	ITEM#	PAGE	PCS/ CS	LIST PRICE	ITEM#	PAGE	PCS/ CS	LIST PRICE
0084-GSAELS	44	6	\$137.30	0121-A4	14	6	\$159.50	0208	38	6	\$71.00
0084-GSAELS-Q	45	6	\$139.10	0121-L	14	6	\$142.00	0209	38	6	\$80.50
0084-GSA-Q	45	6	\$113.30	0122-A	14	6	\$139.00	0210	39	6	\$71.00
0084-GSH	45	6	\$112.80	0122-A07	14	6	\$171.30	0210-Q	39	6	\$72.50
0084-H	45	6	\$97.30	0122-A07ELS	14	6	\$197.10	0211	39	6	\$131.00
0084-H1	45	6	\$106.30	0122-A8	14	6	\$182.30	0211-Q	39	6	\$132.50
0084-HELS	45	6	\$123.10	0122-A8EL	14	6	\$213.30	0239-AC4C	27	6	\$71.00
0084-H-Q	45	6	\$99.10	0122-A8ELS-Q	14	6	\$209.90	0239-AC4H	27	6	\$71.00
0084-KRAELS	45	6	\$156.60	0122-AEL	14	6	\$170.00	0239-AC4P	27	6	\$71.00
0084-KSA	45	6	\$131.30	0122-AELS	14	6	\$164.80	0239-AP	27	6	\$53.50
0084-KSAELS	45	6	\$157.10	0122-A-Q	14	6	\$140.80	0239-C4C	27	6	\$62.00
0084-KSAELS-Q	45	6	\$158.90	0122-GRA	14	6	\$154.50	0239-C4H	27	6	\$62.00
0084-KSA-Q	45	6	\$133.10	0122-GRAEL	14	6	\$185.50	0239-C4P	27	6	\$62.00
0094-A	45	6	\$85.00	0122-GRAELS	14	6	\$180.30	0239-P	27	6	\$49.50
0094-A1	45	6	\$94.00	0122-GRA-Q	14	6	\$156.30	0255-AC	27	6	\$80.50
0094-A1ELS	45	6	\$119.80	0122-GSA	14	6	\$154.50	0255-AH	27	6	\$80.50
0094-A2	45	6	\$99.00	0122-GSAEL	15	6	\$185.50	0255-AP	27	6	\$80.50
0094-A3	45	6	\$100.00	0122-GSAELS	15	6	\$180.30	0255-AVC	27	6	\$83.80
0094-A3-Q	45	6	\$101.80	0122-GSAELS-Q	14	6	\$182.10	0255-AVP	27	6	\$83.80
0094-A4	45	6	\$100.50	0122-KSA	14	6	\$174.30	0255-C	27	6	\$73.40
0094-A4ELS	45	6	\$126.30	0122-KSAELS	14	6	\$200.10	0255-H	27	6	\$73.40
0094-A4ELS	45	6	\$126.80	0122-KSAELS-Q	14	6	\$200.10	0255-P	27	6	\$73.40
0094-A6LLS	45	6	\$120.80	0122-RSALLS-Q	14	6	\$154.00	0255-VC	27	6	\$75.40
0094-AELS	45	6		0123-A 0123-A07		6	\$134.00	0255-VC	_	6	
			\$100.50		14	-			27	6	\$76.70
0094-GSA	45	6	\$100.50	0123-A8	14	6	\$197.30	0280-AC	46		\$107.00
0094-GSAEL	45	6	\$131.50	0123-A-Q	14	6	\$155.80	0280-AH	46	6	\$107.00
0094-GSAELS	45	6	\$126.30	0123-GRA	14	6	\$169.50	0280-GSAC	46	6	\$116.50
0094-GSAELS-Q	45	6	\$128.10	0123-GSA	14	6	\$169.50	0281-AC	46	6	\$92.50
0094-GSH	45	6	\$101.80	0123-KSA	14	6	\$189.30	0281-AH	46	6	\$92.50
0094-H	45	6	\$86.30	0125-A	16	6	\$132.00	0282	46	6	\$82.80
0094-H1	45	6	\$95.30	0125-A2	16	6	\$146.00	0284-A-Q	47	6	\$164.00
0094-H2	45	6	\$100.30	0125-A3	16	6	\$147.00	0285-A-Q	47	6	\$178.00
0094-H3	45	6	\$101.30	0126-A	16	6	\$147.00	0286-AC	47	6	\$80.50
0094-HELS	45	6	\$112.10	0126-A2	16	6	\$161.00	0286-AH	47	6	\$80.50
0094-H-Q	45	6	\$88.10	0126-A3	16	6	\$162.00	0287-GRA	48	6	\$147.00
0094-KRA	45	6	\$119.80	0126-A4	16	6	\$162.50	0287-GRA-Q	48	6	\$148.80
0094-KSA	45	6	\$120.30	0127-A	16	6	\$149.50	0287-GSA	48	6	\$147.00
0112-AL	66	6	\$19.00	0127-A8	16	6	\$192.80	0287-GSAELS-Q	48	6	\$174.60
0120-A	14	6	\$129.00	0128-A	16	6	\$164.50	0289-A	48	6	\$135.00
0120-A2	14	6	\$143.00	0128-A8	16	6	\$207.70	0331-1/2	59	6	\$69.40
0120-A2ELS	14	6	\$168.80	0146-A	16	6	\$118.50	0331-3/8	59	6	\$68.00
0120-A3	14	6	\$144.00	0146-A2	16	6	\$132.50	0331-L1/2	59	6	\$71.00
0120-A4	14	6	\$144.50	0146-A3	16	6	\$133.50	0331-L3/8	59	6	\$70.00
0120-A4ELS	14	6	\$170.30	0146-A4	16	6	\$134.00	0331-LV1/2	59	6	\$74.30
0120-AELS	14	6	\$154.80	0147-A	16	6	\$133.50	0331-LV3/8	59	6	\$73.30
0120-A-Q	14	6	\$130.80	0147-A3	16	6	\$148.50	0331-V1/2	59	6	\$72.70
0120-L	14	6	\$123.00	0147-A4	16	6	\$149.00	0333-1/2	59	6	\$71.90
0121-A	14	6	\$144.00	0148-A	16	6	\$139.00	0333-3/8	59	6	\$70.90
0121-A2	14	6	\$158.00	0149-A	16	6	\$154.00	0333-L1/2	59	6	\$73.50
0121-A3	14	6	\$159.00	0149-A8	16	6	\$197.30	0333-L3/8	59	6	\$72.90
0121-A3ELS	14	6	\$184.80	0206	38	6	\$58.50	0333-LV1/2	59	6	\$76.80

Prices Effective December 2015

ITEM#	PAGE	PCS/ CS	LIST PRICE	ITEM#	PAGE	PCS/ CS	LIST PRICE	ITEM#	PAGE	PCS/ CS	LIST PRICE
0333-LV3/8	59	6	\$76.20	0466	50	6	\$64.00	0926	31	6	\$126.25
0333-V1/2	59	6	\$75.20	0466-5	50	36	\$73.00	0926-C	31	6	\$128.55
0334-1/2	40	6	\$70.00	0468	50	6	\$95.50	0950	32	6	\$116.75
0334-V1/2	40	6	\$73.30	0468-5	50	6	\$104.50	0951	33	6	\$147.25
0335-1/2	40	6	\$72.40	0468-C	50	6	\$97.80	0951-C	33	6	\$149.55
0335-V1/2	40	6	\$75.70	0468-C5	50	6	\$106.80	0958	32	6	\$167.33
0336-N2-1/2	59	6	\$79.50	0469	50	6	\$102.50	0958-Z	32	6	\$137.33
0336-N2-3/8	59	6	\$77.50	0469-5	50	6	\$111.50	0961	33	6	\$196.75
0342-1/2	65	6	\$20.00	0469-C	50	6	\$104.80	0961-Z	33	6	\$166.75
0342-1/2VB	65	6	\$65.60	0469-C5	50	6	\$113.80	0961-ZC	33	6	\$169.05
0342-3/8	65	6	\$19.50	0470	50	6	\$96.50	0968	32	6	\$197.90
0355-AN2C	27	6	\$114.50	0470-5	50	6	\$105.50	0968-C	32	6	\$200.20
0355-AN2H	27	6	\$114.50	0470-C	50	6	\$98.80	0968-Z	32	6	\$168.25
0355-AN2P	27	6	\$114.50	0470-C5	50	6	\$107.80	0968-ZC	32	6	\$170.55
0355-AVN2C	27	6	\$117.50	0471-CRC	50	6	\$152.80	0971	33	6	\$228.00
0355-AVN2H	27	6	\$117.50	0471-RC	50	6	\$150.50	0971-C	33	6	\$230.30
0355-AVN2P	27	6	\$117.50	0477	38	6	\$105.00	0971-Z	33	6	\$198.00
0356-AN2C	27	6	\$136.00	0477-C	38	6	\$107.30	0971-ZC	33	6	\$200.30
0356-AN2P	27	6	\$136.00	0477-CRC	38	6	\$112.30	0997	31	6	\$152.00
0356-AVN2C	27	6	\$139.00	0477-RC	38	6	\$110.00	0997-C	31	6	\$154.30
0356-AVN2P	27	6	\$139.00	0555	60	6	\$44.50	1109	65	6	\$40.00
0360	55	6	\$89.30	0555-D	60	6	\$47.50	1109-BP	65	6	\$50.00
0361	55	6	\$77.80	0555-RC	60	6	\$46.50	1109-BPLG	65	6	\$46.00
0362	55	6	\$74.40	0575-1/2	61	6	\$38.00	1109-LG	65	6	\$37.50
0364-L	54	6	\$163.40	0575-1/2CP	61	6	\$64.00	1125-A	24	6	\$149.00
0364-LV	54	6	\$166.70	0575-1/2RC	61	6	\$41.00	1125-DA	24	6	\$179.00
0365-L	54	6	\$158.50	0575-3/4	61	6	\$38.00	1130	62	6	\$114.60
0365-LV	54	6	\$161.80	0575-3/4CP	61	6	\$64.00	1131-B	62	6	\$78.50
0366-HX8	56	6	\$248.80	0575-3/4RC	61	6	\$41.00	1132-B	62	6	\$88.50
0366-HX8D	56	6	\$267.40	0576-1/2	61	6	\$38.00	1133-A	23	6	\$113.50
0366-HX8V	56	6	\$252.10	0576-1/2CP	61	6	\$64.00	1133-DA	23	6	\$145.00
	_				_			1133-DA			
0366-HX8VD	56	6	\$270.70 \$288.80	0576-1/2RC 0576-3/4	61	6	\$41.00 \$38.00	-	23	6	\$112.00 \$137.00
0366-HX8VWB	56				61			1137-AEL 1137-AELS	23		,
0366-HX8VWBD	56	6	\$310.30	0576-3/4CP	61	6	\$64.00		23	6	\$132.00
0366-HX8WB	56	6	\$285.50	0576-3/4RC	61	6	\$41.00	1137-AELS-Q	23	6	\$133.80
0366-HX8WBD	56	6	\$307.00	0607-C1/2	60	6	\$41.00	1137-A-Q	23	6	\$113.80
0366-L	54	6	\$156.00	0607-C3/4	60	6	\$42.00	1137-DA	23	6	\$144.00
0366-LV	54	6	\$159.30	0805	28	6	\$86.75	1137-DAEL	23	6	\$175.00
0376	56	6	\$37.00	0808	28	6	\$138.40	1137-DAELS	23	6	\$164.00
0377	56	6	\$61.80	0808-Z	28	6	\$108.40	1137-DAELS-Q	23	6	\$165.80
0393	49	6	\$92.00	0826	28	6	\$117.75	1137-DA-Q	23	6	\$145.80
0394	49	6	\$145.50	0850	30	6	\$108.75	1138-A	23	6	\$119.00
0395	49	6	\$131.00	0858	30	6	\$160.50	1167-AV	24	6	\$249.10
0425	56	6	\$28.60	0858-Z	30	6	\$130.50	1167-DAV	24	6	\$279.00
0426	56	6	\$21.90	0868	30	6	\$190.76	1172-11AEL-Q	25	6	\$203.00
0455	51	6	\$116.50	0868-Z	30	6	\$160.25	1172-11AELS-Q	25	6	\$198.00
0455-C	51	6	\$118.80	0897	29	6	\$143.50	1172-A07ELS-Q	17	6	\$214.60
0465	50	6	\$74.75	0905	31	6	\$95.25	1172-A07-Q	17	6	\$188.80
0465-5	50	6	\$83.75	0908	31	6	\$146.35	1172-A8-Q	17	6	\$199.80
0465-C	50	6	\$77.05	0908-Z	31	6	\$116.35	1172-AELS-Q	17	6	\$182.30
0465-C5	50	6	\$86.05	0908-ZC	31	6	\$118.65	1172-A-Q	17	6	\$156.50

Prices Effective December 2015 12/2015

ITEM#	PAGE	PCS/ CS	LIST PRICE	ITEM#	PAGE	PCS/ CS	LIST PRICE	ITEM#	PAGE	PCS/ CS	LIST PRICE
1172-D11AEL-Q	25	6	\$235.00	3127-12AN1	26	6	\$290.50	80123-A	14	8	\$164.50
1172-D11AELS-Q	25	6	\$229.50	3127-AN1	26	6	\$270.00	80123-A07	14	6	\$196.80
1172-GRAEL-Q	17	6	\$203.00	3127-AVN1	26	6	\$273.00	80123-AL2	14	6	\$218.30
1172-GRAELS-Q	17	6	\$197.80	3127-D12AN1	26	6	\$322.50	80123-TSA	14	6	\$193.50
1172-GSAEL-Q	18	6	\$203.00	3127-DAN1	26	6	\$302.00	80123-TSA1L2	15	6	\$247.30
1172-GSAELS-Q	18	6	\$197.80	3137-AN2	24	6	\$206.00	80286-AC	47	6	\$85.50
1172-GSA-Q	17	6	\$172.00	3137-AVN2	24	6	\$209.00	80286-AH	47	6	\$85.50
1172-KRAEL-Q	17	6	\$222.30	3137-DAN2	24	6	\$238.00	80287-GSA	48	6	\$148.50
1173-A07-Q	17	6	\$212.80	3137-DAVN2	24	6	\$241.00	80465	50	6	\$85.25
1173-A8-Q	17	6	\$223.80	6056	34	6	\$86.50	80465-5	50	6	\$94.25
1173-A-Q	17	6	\$171.50	6056-C	34	6	\$88.80	80465-C	50	6	\$86.55
1177-A	24	6	\$134.30	6076	34	24	\$143.00	80465-C5	50	6	\$95.55
1177-DA	24	6	\$166.30	6076-C	34	6	\$145.30	80466	50	6	\$74.50
1178-A	24	6	\$167.50	6086-Z	34	24	\$106.75	80466-5	50	6	\$83.50
1178-DA	24	6	\$199.50	6086-ZC	34	6	\$109.05	80805	28	6	\$101.25
1240	39	6	\$97.50	6266	34	6	\$117.25	80805-C3	28	6	\$177.25
1240-C	39	6	\$99.80	6266-C	34	6	\$119.55	80805-L3	28	6	\$165.25
1246	40	6	\$93.50	80047-TA	20	6	\$132.85	80808-Z	28	6	\$122.90
1246-C	40	6	\$95.80	80047-TA1	20	6	\$141.85	80808-ZC3	28	6	\$197.75
1379	37	6	\$218.00	80047-TA3	20	6	\$147.85	80808-ZL3	28	6	\$185.75
1379-L	37	6	\$152.00	80047-TA4	20	6	\$148.35	80826	28	6	\$132.25
1380	37	6	\$234.50	80047-UA	20	6	\$135.50	80826-C3	28	4	\$208.25
1380-L	37	6	\$170.50	80047-UA1		6	\$133.30	80826-L3	28	4	\$196.25
					20	<u> </u>					
1555	42	6	\$97.00	80047-UA3	20	6	\$150.50	80850	30	4	\$123.25
1645	41	6	\$97.60	80047-UA4	20	6	\$151.00	80850-L3	30	4	\$218.75
1645-17	41	6	\$108.00	80048-TA	21	6	\$140.50	80858-C3	30	36	\$283.50
1645-CO	41	6	\$108.00	80048-TA1	21	6	\$149.50	80858-L3	30	36	\$265.00
1645-P	41	6	\$97.10	80048-TA2	21	36	\$154.50	80868	30	36	\$205.30
1645-PR	41	6	\$100.90	80048-TA3	21	36	\$155.50	80868-C3	30	6	\$314.50
1645-S	41	6	\$125.90	80048-TA4	21	6	\$156.00	80868-L3	30	6	\$296.00
1655	42	6	\$99.80	80048-UA	21	6	\$150.50	80868-Z	30	6	\$174.75
1655-P	42	6	\$99.80	80048-UA1	21	6	\$159.50	80897	29	6	\$158.00
1655-X	42	6	\$103.80	80048-UA3	21	6	\$165.50	80897-C3	29	6	\$234.00
1655-X1817	42	6	\$122.63	80048-UA4	21	6	\$166.00	80897-L3	29	6	\$222.00
1665-WX	42	6	\$110.10	80050-U-I	52	6	\$233.10	80905	31	6	\$109.75
1665-XP17	42	6	\$127.60	80054-U-I	52	6	\$245.50	80905-C3	31	6	\$185.75
1675	41	6	\$117.20	80084-A	45	6	\$106.50	80905-L3	31	6	\$173.75
1675-PR	41	6	\$117.70	80084-AELS	45	6	\$132.30	80908-Z	31	6	\$130.85
1675-S	42	6	\$138.70	80084-GRAELS	45	6	\$147.80	80908-ZC3	31	6	\$206.25
2092	63	6	\$680.00	80084-GSA	44	6	\$122.00	80908-ZL3	31	6	\$194.25
2092-LM	63	6	\$590.00	80084-GSA1L2	44	6	\$203.85	80926	31	6	\$140.75
2093	63	6	\$640.00	80084-GSAELS	44	6	\$147.80	80926-C3	31	6	\$216.75
2093-LM	63	6	\$550.00	80122-A	14	6	\$149.50	80926-L3	31	8	\$204.75
2094	63	6	\$645.00	80122-A07	14	12	\$181.80	80950	32	8	\$131.25
2094-LM	63	6	\$555.00	80122-A07ELS	14	12	\$207.60	80950-C3	32	8	\$245.25
2095	63	6	\$655.00	80122-AELS	14	6	\$175.30	80950-L3	32	8	\$226.75
2096	63	6	\$615.00	80122-GRAELS	15	6	\$190.80	80951	33	8	\$161.75
2097	64	6	\$615.00	80122-GSAELS	15	6	\$190.80	80951-C3	33	8	\$275.75
3105	65	6	\$22.00	80122-TSA	14	40	\$178.50	80951-L3	33	8	\$257.25
3105-BP	65	6	\$23.00	80122-TSA1C2	15	40	\$243.00	80958-C3	32	8	\$291.50
3106	66	6	\$44.00	80122-TSA1L2	15	8	\$232.30	80961-C3	33	8	\$322.00

Prices Effective December 2015

ITEM#	PAGE	PCS/ CS	LIST PRICE	ITEM#	PAGE	PCS/ CS	LIST PRICE
80961-L3	33	8	\$303.50	CS-66002-BN	43	6	\$39.50
80968	32	8	\$212.40	CS-66003	43	6	\$31.50
80968-C3	32	8	\$322.50	CS-66003-BN	43	6	\$33.50
80968-L3	32	8	\$304.00	CS-66004	43	6	\$32.00
80968-Z	30	8	\$182.75	CS-66004-BN	43	6	\$35.00
80971	33	8	\$242.50	G-1748-88W	66	6	\$14.60
80971-C3	33	8	\$353.00	SU-2775-R-02	66	6	\$42.00
80971-L3	33	8	\$334.50	T-2	36	6	\$28.6
80971-Z	33	8	\$212.50	T-2-BN	36	6	\$39.5
80997	31	8	\$166.50	T-2-C3	36	6	\$109.0
80997-C3	31	8	\$242.50	T-2-C3-BN	36	6	\$115.5
80997-L3	31	8	\$230.50	T-2-L3	36	6	\$97.00
81125-A	24	8	\$159.50	T-2-L3-BN	36	6	\$103.00
81125-DA	24	8	\$189.50	T-3	36	6	\$48.30
81137-A	23	8	\$122.50	T-3-BN	36	6	\$63.1
81137-AELS	23	8	\$142.50	T-3-C3	36	6	\$164.0
81137-DA	23	8	\$154.50	T-3-C3-BN	36	6	\$173.0
81137-DAELS	23	8	\$174.50	T-3-L3	36	6	\$145.0
81172-11AELS	25	8	\$208.50	T-3-L3-BN	36	6	\$154.5
81172-12AC1	26	8	\$271.00	TC-2	35	6	\$51.1
81172-12AC1-BN	26	8	\$324.50	TC-2-BN	35	6	\$83.3
81172-12AL1	25	8	\$260.50	TC-2-C3	35	6	\$193.7
81172-12AL1-BN	25	8	\$312.00	TC-2-C3-BN	35	6	\$200.7
81172-D11AELS	25	8	\$240.00	TC-2-L3	35	6	\$180.3
81172-D12AC1	26	8	\$303.00	TC-2-L3-BN	35	6	\$188.0
81172-D12AL1	25	8	\$292.50	TC-3	35	6	\$68.7
81172-D12AL1-BN	25	8	\$350.50	TC-3-BN	35	6	\$103.7
81172-TSA1C1	19	8	\$263.50	TC-3-C3	35	6	\$240.7
81172-TSA1L1	19	8	\$253.50	TC-3-C3-BN	35	6	\$251.4
81173-TSA1C1	19	8	\$278.50	TC-3-L3	35	6	\$229.8
81173-TSA1L1	19	12	\$268.50	TC-3-L3-BN	35	6	\$232.2
86056	34	12	\$101.00	TCR-2	35	6	\$61.1
86056-C3	34	12	\$176.75	TCR-2-BN	35	6	\$93.3
86056-L3	34	12	\$164.75	TCR-3	35	6	\$78.7
86076	34	6	\$157.50	TCR-3-BN	35	6	\$113.7
86076-C3	34	6	\$233.50	TR-2	35	6	\$39.6
86076-L3	34	6	\$221.50	TR-2-BN	35	6	\$49.5
86086-Z	34	6	\$121.25	TR-3	35	6	\$58.3
86086-ZC3	34	6	\$197.25	TR-3-BN	35	6	\$73.1
86266-C3	34	6	\$207.75	L		I	1
86266-L3	34	6	\$195.75				
CS-42003	53	6	\$31.80				
CS-45002	62	6	\$40.50				
CS-45003	62	6	\$15.50				
CS-49008	64	6	\$6.50				
CS-63003	64	6	\$36.00				
CS-65001	53	6	\$60.50				
CS-65002	53	6	\$44.60				
CS-66001	43	6	\$35.50				
CS-66001-BN	43	6	\$38.50				
00-000 I-DIN	43	<u> </u>	ψ30.30				

CS-66002

43

6

\$37.00

2016 CENTRAL BRASS PRODUCT CATALOG

2016 CENTRAL BRASS PRODUCT CATALOG

	Model#	Description	Finish	Case	Price
	0120-A	Two Handle Cast Brass Kitchen Faucet Canopy Handles 8" Tube Swivel Spout Replaceable Seats 3-Hole 8" Installation 1.5 GPM Flow Rate	Polished Chrome	6	\$129.00
	0121-A	Two Handle Cast Brass Kitchen Faucet Canopy Handles 8" Tube Swivel Spout Replaceable Seats 4-Hole 8" Installation Side Spray Assembly 1.5 GPM Flow Rate	Polished Chrome	6	\$144.00
	2	10-Inch Tube Spout with Aerator (SU-363-JA)			\$14.00
	3	12-Inch Tube Spout with Aerator (SU-363-LA)			\$15.00
Suffix #	4	14-Inch Tube Spout with Aerator (SU-363-MA)			\$15.50
Sullix #	ELS	4-Inch Wrist Handles (G-4147-C,H) Color-coded Inde	exes		\$25.80
	EL 6-Inch Elbow Handles (G-4149-C,H) Color-coded Indexes			\$31.00	
	Q	Quarter-Turn Stems (G-454-EL-GR)			\$1.80
	0122-A	Two Handle Cast Brass Kitchen Faucet	Polished Chrome	6	\$139.00
	80122-A*	 Canopy Handles 8" D Style Swivel Spout Replaceable Seats 3-Hole 8" Installation 1.5 GPM Flow Rate *Ceramic Disc Cartridges 	Polished Chrome	6	\$149.50
	0123-A	Two Handle Cast Brass Kitchen Faucet	Polished Chrome	6	\$154.00
	80123-A*	 Canopy Handles 8" D Style Swivel Spout Replaceable Seats 4-Hole 8" Installation Side Spray Assembly 1.5 GPM Flow Rate *Ceramic Disc Cartridges 	Polished Chrome	6	\$164.50
	8	7-1/4-Inch High-Rise Spout with Aerator (SU-357-HS	A)		\$43.30
	07	8-3/4-Inch High-Rise Swivel Gooseneck Spout with A	Aerator (SU-357-WSA)		\$32.30
	GRA	4-3/32-Inch Rigid Gooseneck Spout with Aerator (SU	I-157-GRA)		\$15.50
	GSA	4-3/32-Inch Swivel Gooseneck Spout with Aerator (S	U-157-GSA)		\$15.50
	GSA1	4-3/32-Inch Swivel Gooseneck Spout with Aerator (C	S-25001)		\$17.75
	KRA	5-1/2-Inch Rigid Gooseneck Spout with Aerator (SU-	157-KRA)		\$34.80
	KSA	5-1/2-Inch Swivel Gooseneck Spout with Aerator (SL	J-157-KSA)		\$35.30
Suffix #	ELS	4-Inch Wrist Handles (G-4147-C,H) Color-coded Inde	exes		\$25.80
	EL	6-Inch Elbow Handles (G-4149-C,H) Color-coded Inc	lexes		\$31.00
	Q	Quarter-Turn Stems (G-454-EL,ER)			\$1.80
	TSA1	6-3/8-Inch Swivel Tri-Arc Gooseneck Spout with Aera	ator (CS-22001)		\$29.00
	L2	Lever Handles-Indexes (CS-19002C,H)			\$53.80
	C2	Cross Handles-Indexes (CS-19004C,H)			\$64.50
	E1.0	1.0 GPM Flow Rate (CS-49011-Male Aerator/CS-490	12-Female Aerator)		\$4.00
	E0.5	0.5 GPM Flow Rate (CS-49009-Male Aerator/CS-490	10-Female Aerator)		\$9.50

Applicable products meet California AB1953 / Vermont S152 legislation

Central Brass faucets feature aerators that meet ANSI/ASME A112.18.1 flow requirements of 2.0 GPM

KITCHEN FAUCETS

		Model#	Description	Finish	Case	Price
Λ		0122-GSAEL	Two Handle Cast Brass Kitchen Faucet 6" Elbow Handles with Color-Coded Indexes 4-3/32" Gooseneck Swivel Spout Replaceable Seats 3-Hole 8" Installation 1.5 GPM Flow Rate	Polished Chrome	6	\$185.50
		0122-GSAELS	Two Handle Cast Brass Kitchen Faucet	Polished Chrome	6	\$180.30
	Ŀ	80122-GSAELS*	4" Wrist Blade Handles with Color-Coded Indexes 4-3/32" Gooseneck Swivel Spout Replaceable Seats 3-Hole 8" Installation 1.5 GPM Flow Rate *Ceramic Disc Cartridges	Polished Chrome	6	\$190.80
	Ŀ	80122-GRAELS	Two Handle Cast Brass Kitchen Faucet 4" Wrist Blade Handles with Color-Coded Indexes 4-3/32" Gooseneck Rigid Spout Ceramic Disc Cartridges 3-Hole 8" Installation 1.5 GPM Flow Rate	Polished Chrome	6	\$190.80
	Ŀ.	80122-TSA1L2	Two Handle Cast Brass Kitchen Faucet Lever Handles 6-3/8" Tri-Arc Spout Ceramic Disc Cartridges 3-Hole 8" Installation 1.5 GPM Flow Rate	Polished Chrome	6	\$232.30
	Ŀ.	80123-TSA1L2	Two Handle Cast Brass Kitchen Faucet Lever Handles 6-3/8" Tri-Arc Spout Ceramic Disc Cartridges 4-Hole 8" Installation Side Spray Assembly 1.5 GPM Flow Rate	Polished Chrome	6	\$247.30
		80122-TSA1C2	Two Handle Cast Brass Kitchen Faucet Cross Handles 6-3/8" Tri-Arc Spout Ceramic Disc Cartridges 3-Hole 8" Installation 1.5 GPM Flow Rate	Polished Chrome	6	\$243.00
		80123-TSA1C2	Two Handle Cast Brass Kitchen Faucet Cross Handles 6-3/8" Tri-Arc Spout Ceramic Disc Cartridges 4-Hole 8" Installation Side Spray Assembly 1.5 GPM Flow Rate	Polished Chrome	6	\$258.00

Applicable products meet California AB1953 / Vermont S152 legislation

Central Brass faucets feature aerators that meet ANSI/ASME A112.18.1 flow requirements of 2.0 GPM

KITCHEN FAUCETS

		Model#	Description	Finish	Case		
			Description		Case		
	Ŀ.	0125-A	Two Handle Cast Brass Kitchen Faucet Canopy Handles 8" Tube Swivel Spout Replaceable Seats 3-Hole 6" Installation 1.5 GPM Flow Rate	Polished Chrome	6	\$132.00	
	Ŀ.	0126-A	Two Handle Cast Brass Kitchen Faucet Canopy Handles 8" Tube Swivel Spout Replaceable Seats 4-Hole 6" Installation Side Spray Assembly 1.5 GPM Flow Rate	Polished Chrome	6	\$147.00	
	Ŀ	0127-A	Two Handle Cast Brass Kitchen Faucet Canopy Handles 8" D Style Swivel Spout Replaceable Seats 3-Hole 6" Installation 1.5 GPM Flow Rate	Polished Chrome	6	\$149.50	
	Ŀ.	0128-A	Two Handle Cast Brass Kitchen Faucet Canopy Handles 8" D Style Swivel Spout Replaceable Seats 4-Hole 6" Installation Side Spray Assembly 1.5 GPM Flow Rate	Polished Chrome	6	\$164.50	
	Ġ	0146-A	Two Handle Shell Type Kitchen Faucet Canopy Handles 8" Tube Swivel Spout Replaceable Seats 3-Hole 8" Installation 1.5 GPM Flow Rate	Polished Chrome	6	\$118.50	
	Ŀ.	0147-A	Two Handle Shell Type Kitchen Faucet Canopy Handles 8" Tube Swivel Spout Replaceable Seats 4-Hole 8" Installation Side Spray Assembly 1.5 GPM Flow Rate	Polished Chrome	6	\$133.50	
	Ŀ	0148-A	Two Handle Shell Type Kitchen Faucet Canopy Handles 8" D Style Swivel Spout Replaceable Seats 3-Hole 8" Installation 1.5 GPM Flow Rate	Polished Chrome	6	\$139.00	
	Ŀ.	0149-A	Two Handle Shell Type Kitchen Faucet Canopy Handles 8" D Style Swivel Spout Replaceable Seats 4-Hole 8" Installation Side Spray Assembly 1.5 GPM Flow Rate	Polished Chrome	6	\$154.00	
		2	10-Inch Tube Spout with Aerator (SU-363-JA)	I		\$14.00	
0	ш	3	12-Inch Tube Spout with Aerator (SU-363-LA)			\$15.00	
Suffix	Ħ	4	14-Inch Tube Spout with Aerator (SU-363-MA)				
		8	7-1/4-Inch High-Rise Spout with Aerator (SU-357-	HSA)		\$43.30	

Applicable products meet California AB1953 / Vermont S152 legislation

Central Brass faucets feature aerators that meet ANSI/ASME A112.18.1 flow requirements of 2.0 GPM

FAUCETS

Visit us on the web: www.centralbrass.com

K I T C H E N

		Model#	Description	Finish	Case	Price
l e	Ŀ	1172-A-Q	Two Handle Concealed Ledge Kitchen Faucet Canopy Handles 8" D Style Swivel Spout Flexible Hose Connections Quarter-Turn Stems Replaceable Seats 3-Hole 6" to 24" Installation 1.5 GPM Flow Rate Note: Mounting Thickness Cannot Exceed 1-3/8"	Polished Chrome	6	\$156.50
	Ŀ.	1173-A-Q	Two Handle Concealed Ledge Kitchen Faucet Canopy Handles 8" D Style Swivel Spout Flexible Hose Connections Quarter-Turn Stems Replaceable Seats 4-Hole 6" to 24" Installation Side Spray Assembly 1.5 GPM Flow Rate Note: Mounting Thickness Cannot Exceed 1-3/8"	Polished Chrome	6	\$171.50
		8	7-1/4-Inch High-Rise Spout with Aerator (SU-357-HSA	۹)		\$43.30
		07	8-3/4-Inch High-Rise Swivel Gooseneck Spout with A	erator (SU-357-WSA)		\$32.30
		GRA	4-3/32-Inch Rigid Gooseneck Spout with Aerator (SU-	157-GRA)		\$15.50
		GSA	4-3/32-Inch Swivel Gooseneck Spout with Aerator (SU	J-157-GSA)		\$15.50
		GSA1	4-3/32-Inch Swivel Gooseneck Spout with Aerator (CS	S-25001)		\$17.75
		KRA	5-1/2-Inch Rigid Gooseneck Spout with Aerator (SU-1	57-KRA)		\$34.80
Suffix	#	KSA	5-1/2-Inch Swivel Gooseneck Spout with Aerator (SU-	-157-KSA)		\$35.30
Sum	π	ELS	4-Inch Wrist Handles (G-4147-C,H) Color-coded Inde:	xes		\$25.80
		EL	6-Inch Elbow Handles (G-4149-C,H) Color-coded Inde	exes		\$31.00
		TSA1	6-3/8-Inch Swivel Tri-Arc Gooseneck Spout with Aerat	tor (CS-22001)		\$29.00
		L1	Widespread Lever Handles-Indexes (CS-19001C,H)			\$59.25
		C1	Widespread Cross Handles-Indexes (CS-19003C,H)			\$69.75
		E1.0	1.0 GPM Flow Rate (CS-49011-Male Aerator/CS-490	12-Female Aerator)		\$4.00
		E0.5	0.5 GPM Flow Rate (CS-49009-Male Aerator/CS-490	10-Female Aerator)		\$9.50

Applicable products meet California AB1953 / Vermont S152 legislation Central Brass faucets feature aerators that meet ANSI/ASME A112.18.1 flow requirements of 2.0 GPM



Visit us on the web: www.centralbrass.com

1

	Model#	Description	Finish	Case	Price
Ŀ	0072-GSAEL-Q*	Two Handle Concealed Ledge Kitchen Faucet 6" Elbow Handles with Color-Coded Indexes 4-3/32" Gooseneck Swivel Spout 1/2-14 NPS Female Thread Quarter-Turn Stems Replaceable Seats 3-Hole 8" Installation 1.5 GPM Flow Rate Note: Mounting Thickness Cannot Exceed 1/8"	Polished Chrome	6	\$178.50
Ŀ	0072-GSAELS-Q*	Two Handle Concealed Ledge Kitchen Faucet 4" Wrist Blade Handles with Color-Coded Indexes 4-3/32" Gooseneck Swivel Spout 1/2-14 NPS Female Thread Quarter-Turn Stems Replaceable Seats 3-Hole 8" Installation 1.5 GPM Flow Rate Note: Mounting Thickness Cannot Exceed 1/8"	Polished Chrome	6	\$173.25
Ŀ	1172-GSAEL-Q	Two Handle Concealed Ledge Kitchen Faucet 6" Elbow Handles with Color-Coded Indexes 4-3/32" Gooseneck Swivel Spout Flexible Hose Connections Quarter-Turn Stems Replaceable Seats 3-Hole 6" to 24" Installation 1.5 GPM Flow Rate Note: Mounting Thickness Cannot Exceed 1-3/8"	Polished Chrome	6	\$203.00
Ŀ.	1172-GSAELS-Q	Two Handle Concealed Ledge Kitchen Faucet 4" Wrist Blade Handles with Color-Coded Indexes 4-3/32" Gooseneck Swivel Spout Flexible Hose Connections Quarter-Turn Stems Replaceable Seats 3-Hole 6" to 24" Installation 1.5 GPM Flow Rate Note: Mounting Thickness Cannot Exceed 1-3/8"	Polished Chrome	6	\$197.80

*Will be obsolete when present stock is depleted Applicable products meet California AB1953 / Vermont S152 legislation Central Brass faucets feature aerators that meet ANSI/ASME A112.18.1 flow requirements of 2.0 GPM



		Model#	Description	Finish	Case	Price
	Ġ.	81172-TSA1L1	Two Handle Concealed Ledge Kitchen Faucet Lever Handles 6-3/8" Tri-Arc Spout Flexible Hose Connections Ceramic Disc Cartridges 3-Hole 6" to 24" Installation 1.5 GPM Flow Rate Note: Mounting Thickness Cannot Exceed 1-3/8"	Polished Chrome	6	\$253.50
	Ġ	81173-TSA1L1	Two Handle Concealed Ledge Kitchen Faucet Lever Handles 6-3/8" Tri-Arc Spout Flexible Hose Connections Ceramic Disc Cartridges 4-Hole 6" to 24" Installation Side Spray Assembly 1.5 GPM Flow Rate Note: Mounting Thickness Cannot Exceed 1-3/8"	Polished Chrome	6	\$268.50
TA T		81172-TSA1C1	Two Handle Concealed Ledge Kitchen Faucet Cross Handles 6-3/8" Tri-Arc Spout Flexible Hose Connections Ceramic Disc Cartridges 3-Hole 6" to 24" Installation 1.5 GPM Flow Rate Note: Mounting Thickness Cannot Exceed 1-3/8"	Polished Chrome	6	\$263.50
TA Z J		81173-TSA1C1	Two Handle Concealed Ledge Kitchen Faucet Cross Handles 6-3/8" Tri-Arc Spout Flexible Hose Connections Ceramic Disc Cartridges 4-Hole 6" to 24" Installation Side Spray Assembly 1.5 GPM Flow Rate Note: Mounting Thickness Cannot Exceed 1-3/8"	Polished Chrome	6	\$278.50

Applicable products meet California AB1953 / Vermont S152 legislation Central Brass faucets feature aerators that meet ANSI/ASME A112.18.1 flow requirements of 2.0 GPM

KITCHEN FAUCETS

Visit us on the web: www.centralbrass.com

1

		Model#	Description	Finish	Case	Price
	Ġ.	0045-A	Two Handle Ledge Kitchen Faucet Canopy Handles 6" Tube Swivel Spout 1/2-14 NPS Female Thread Replaceable Seats 2-Hole 8" Installation 1.5 GPM Flow Rate	Polished Chrome	6	\$226.50
		0047-TA	Two Handle Wallmount Kitchen Faucet	Polished Chrome	6	\$122.85
	Ŀ.	80047-TA*	Canopy Handles 6" Tube Swivel Spout 1/2-14 NPT Male Thread Replaceable Seats 2-Hole 7-7/8" to 8-1/8" Installation 1.5 GPM Flow Rate *Ceramic Disc Cartridges	Polished Chrome	6	\$132.85
		0047-SA	Same as 0047 with 1/2-14 NPS Female Thread	Polished Chrome	6	\$122.85
		80047-SA*	2-Hole 6-1/2 to 9-1/2-Inch Installation *Ceramic Disc Cartridges	Polished Chrome	6	\$132.85
		0047-UA	Same as 0047 with 1/2-14 NPS Female Thread 2-Hole 7-7/8" to 8-1/8" Installation	Polished Chrome	6	\$125.00
	Ŀ.	80047-UA*	*Ceramic Disc Cartridges	Polished Chrome	6	\$135.50
		0047-UA3	Two Handle Wallmount Kitchen Faucet	Polished Chrome	6	\$140.00
	Ŀ.	80047-UA3*	Canopy Handles 12" Tube Swivel Spout 1/2-14 NPS Female Thread Replaceable Seats 2-Hole 7-7/8" to 8-1/8" Installation 1.5 GPM Flow Rate *Ceramic Disc Cartridges	Polished Chrome	6	\$150.50
		1	8-Inch Tube Spout with Aerator (SU-363-RA)	•		\$9.00
		2	10-Inch Tube Spout with Aerator (SU-363-JA)			\$9.00
		3	12-Inch Tube Spout with Aerators (SU-363-LA)			\$15.00
		4	14-Inch Tube Spout with Aerators (SU-363-MA)			\$15.50
		6	8-Inch Brass D-Spout with Aerator (SU-365-CA)			\$16.00
		9	5-Inch Cast Brass Spout with Aerator (SU-2923-A)			\$21.30
		GRA	4-3/32-Inch Rigid Gooseneck Spout with Aerator (SI	J-157-GRA)		\$15.50
		GSA	4-3/32-Inch Swivel Gooseneck Spout with Aerator (S	SU-157-GSA)		\$15.50
Suffix	#	GSA1	4-3/32-Inch Swivel Gooseneck Spout with Aerator (CS-25001)		\$17.75
KRA KSA H ELS		KRA	5-1/2-Inch Rigid Gooseneck Spout with Aerator (SU	-		\$34.80
			5-1/2-Inch Swivel Gooseneck Spout with Aerator (SI	U-157-KSA)		\$35.30
			Hose Adapter (PF-784-C)			\$1.30
			4-Inch Wrist Handles (G-4147-C,H) Color-coded Ind			\$25.80
		EL	6-Inch Elbow Handles (G-4149-C,H) Color-coded In	dexes		\$31.00
		Q	Quarter-Turn Stems (G-454-EL,ER)			\$1.80
		E1.0	1.0 GPM Flow Rate (CS-49011-Male Aerator/CS-49	,		\$4.00
		E0.5	0.5 GPM Flow Rate (CS-49009-Male Aerator/CS-49	u iu-remale Aerator)		\$9.50

Easy Install Adapter for Models: 0047, 0048, 0050, 0051, 0054 - See Page 22 Applicable products meet California AB1953 / Vermont S152 legislation Central Brass faucets feature aerators that meet ANSI/ASME A112.18.1 flow requirements of 2.0 GPM

FAUCETS

Visit us on the web: www.centralbrass.com

K I T C H E N

1

			Model#	Description	Finish	Case	Price
a.		Ŀ.	0046-A	Two Handle Ledge Kitchen Faucet Canopy Handles 6" Tube Swivel Spout 1/2-14 NPS Female Thread Replaceable Seats 2-Hole 8" Installation Brass Soap Dish 1.5 GPM Flow Rate	Polished Chrome	6	\$235.00
			0048-TA	Two Handle Wallmount Kitchen Faucet	Polished Chrome	6	\$130.00
		80048-TA*	Canopy Handles 6" Tube Swivel Spout 1/2-14 NPT Male Thread Replaceable Seats 2-Hole 7-7/8" to 8-1/8" Installation Brass Soap Dish 1.5 GPM Flow Rate *Ceramic Disc Cartridges	Polished Chrome	6	\$140.50	
0			0048-SA	Same as 0048 with 1/2-14 NPS Female Thread	Polished Chrome	6	\$142.00
			80048-SA*	2-Hole 6-1/2 to 9-1/2 Installation *Ceramic Disc Cartridges	Polished Chrome	6	\$152.00
			0048-UA	Same as 0048 with 1/2-14 NPS Female Thread	Polished Chrome	6	\$140.00
		Ŀ.	80048-UA*	2-Hole 7 7/8" to 8 1/8" Installation *Ceramic Disc Cartridges	Polished Chrome	6	\$150.50
			0048-UA3	Two Handle Wallmount Kitchen Faucet	Polished Chrome	6	\$155.00
		Ė.	80048-UA3*	Canopy Handles 12" Tube Swivel Spout 1/2-14 NPS Female Thread Replaceable Seats 2-Hole 7-7/8" to 8-1/8" Installation Brass Soap Dish 1.5 GPM Flow Rate *Ceramic Disc Cartridges	Polished Chrome	6	\$165.50
-			1	8-Inch Tube Spout with Aerator (SU-363-RA)			\$9.00
			2	10-Inch Tube Spout with Aerator (SU-363-JA)			\$14.00
			3	12-Inch Tube Spout with Aerator (SU-363-LA)			\$15.00
			4	14-Inch Tube Spout with Aerator (SU-363-MA)			\$15.50
			6	8-Inch Brass D-Spout with Aerator (SU-365-CA)			\$16.00
	Suffix	#	9	5-Inch Cast Brass Spout with Aerator (SU-2923-A)			\$21.30
Suffix # ELS EL		Н	Hose Adapter (PF-784-C)			\$1.30	
		ELS	4-Inch Wrist Handles (G-4147-C,H) Color-coded Ind	exes		\$25.80	
		EL	6-Inch Elbow Handles (G-4149-C,H) Color-coded In	dexes		\$31.00	
			Q	Quarter-Turn Stems (G-454-EL,ER)			\$1.80
			E1.0	1.0 GPM Flow Rate (CS-49011-Male Aerator/CS-49	012-Female Aerator)		\$4.00
			E0.5	0.5 GPM Flow Rate (CS-49009-Male Aerator/CS-49	010-Female Aerator)		\$9.50

Easy Install Adapter for Models: 0047, 0048, 0050, 0051, 0054 - See Page 22 Applicable products meet California AB1953 / Vermont S152 legislation Central Brass faucets feature aerators that meet ANSI/ASME A112.18.1 flow requirements of 2.0 GPM

KITCHEN FAUCETS

		Model#	Description	Finish	Case	Price
	Ġ.	0047-TGSAEL	Two Handle Wallmount Kitchen Faucet 6" Elbow Handles with Color-Coded Indexes 4-3/32" Gooseneck Swivel Spout 1/2-14 NPT Male Thread Replaceable Seats 2-Hole 7-7/8" to 8-1/8" Installation 1.5 GPM Flow Rate	Polished Chrome	6	\$169.35
	Ė.	0047-TGSAELS	Two Handle Wallmount Kitchen Faucet 4" Wrist Blade Handles with Color-Coded Indexes 4-3/32" Gooseneck Swivel Spout 1/2-14 NPT Male Thread Replaceable Seats 2-Hole 7-7/8" to 8-1/8" Installation 1.5 GPM Flow Rate	Polished Chrome	6	\$164.15
	Ē	0047-UGSAEL	Two Handle Wallmount Kitchen Faucet 6" Elbow Handles with Color-Coded Indexes 4-3/32" Gooseneck Swivel Spout 1/2-14 NPS Female Thread Replaceable Seats 2-Hole 7-7/8" to 8-1/8" Installation 1.5 GPM Flow Rate	Polished Chrome	6	\$171.50
	Ļ	0047-UGSAELS	Two Handle Wallmount Kitchen Faucet 4" Wrist Blade Handles with Color-Coded Indexes 4-3/32" Gooseneck Swivel Spout 1/2-14 NPS Female Thread Replaceable Seats 2-Hole 7-7/8" to 8-1/8" Installation 1.5 GPM Flow Rate	Polished Chrome	6	\$166.30
		GRA	4-3/32-Inch Rigid Gooseneck Spout with Aerator (SU-	157-GRA)		\$15.50
Suffix #	ŧ	S	1/2-14 NPS Female Thread (Flanges Adjustable 6-1/2 to 9-1/2-Inch Centers)			\$15.50
		Q	Quarter-Turn Stems (G-454-EL,ER)			\$1.80
		Model#	Description	Finish	Case	Price
		CS-42002	Easy Install Adapter for Chicago Faucet to Central Bra	ass		\$35.20
Easy Install Adapter for Mo 0047, 0048, 0050, 0051, 00		CS-42003	Easy Install Adapter for T & S Faucet to Central Brass			\$31.80
		CS-42004	Easy Install Adapter for Fisher Faucet to Central Bras	S		\$39.80

Applicable products meet California AB1953 / Vermont S152 legislation Central Brass faucets feature aerators that meet ANSI/ASME A112.18.1 flow requirements of 2.0 GPM



		Model#	Description	Finish	Case	Price
		1137-A	Two Handle Lavatory Faucet	Polished Chrome	6	\$112.00
		81137-A*	Canopy Handles Replaceable Seats 3-Hole 4" Installation With Hole Cover 1.5 GPM Flow Rate *Ceramic Disc Cartridges	Polished Chrome	6	\$122.50
1		1137-DA	Two Handle Lavatory Faucet	Polished Chrome	6	\$144.00
	Ŀ.	81137-DA*	Canopy Handles Replaceable Seats 3-Hole 4" Installation Brass Pop-Up Drain Assembly 1.5 GPM Flow Rate *Ceramic Disc Cartridges	Polished Chrome	6	\$154.50
		1137-AEL	Two Handle Lavatory Faucet	Polished Chrome	6	\$137.00
		81137-AEL*	6" Elbow Handles with Color-Coded Indexes Replaceable Seats 3-Hole 4" Installation 1.5 GPM Flow Rate *Ceramic Disc Cartridges	Polished Chrome	6	\$153.50
		1137-DAEL	Two Handle Lavatory Faucet	Polished Chrome	6	\$175.00
	Ŀ.	81137-DAEL*	6" Elbow Handles with Color-Coded Indexes Replaceable Seats 3-Hole 4" Installation Brass Pop-Up Drain Assembly 1.5 GPM Flow Rate *Ceramic Disc Cartridges	Polished Chrome	6	\$185.50
		1137-AELS	Two Handle Lavatory Faucet	Polished Chrome	6	\$132.00
		81137-AELS*	4" Wrist Blade Handles with Color-Coded Indexes Replaceable Seats 3-Hole 4" Installation 1.5 GPM Flow Rate *Ceramic Disc Cartridges	Polished Chrome	6	\$148.30
		1137-DAELS	Two Handle Lavatory Faucet	Polished Chrome	6	\$164.00
	Ŀ	81137-DAELS*	4" Wrist Blade Handles with Color-Coded Indexes Replaceable Seats 3-Hole 4" Installation Brass Pop-Up Drain Assembly 1.5 GPM Flow Rate *Ceramic Disc Cartridges	Polished Chrome	6	\$180.30
Suffix #		Q	Quarter-Turn Stems (G-454-EL,ER)	I		\$1.80
	Ŀ	1138-A	Two Handle Lavatory Faucet Canopy Handles Chain & Stopper Replaceable Seats 3-Hole 4" Installation No Lift Rod Hole 1.5 GPM Flow Rate	Polished Chrome	6	\$119.00
		1133-A	Two Handle Lavatory Faucet Canopy Handles 4-5/8" Extended Spout Replaceable Seats 3-Hole 4" Installation 1.5 GPM Flow Rate	Polished Chrome	6	\$113.50
	Ŀ	1133-DA	Two Handle Lavatory Faucet Canopy Handles 4-5/8" Extended Spout Replaceable Seats 3-Hole 4" Installation Brass Pop-Up Drain Assembly 1.5 GPM Flow Rate	Polished Chrome	6	\$145.00
		LAVA	TORY FAUCET	S		

2

		Model#	Description	Finish	Case	Price
		1167-AV	Self-Close Two Handle Lavatory Faucet Vandal-Resistant Lever Handles Replaceable Seats 3-Hole 4" Installation 1.5 GPM Flow Rate	Polished Chrome	6	\$249.10
		1167-DAV	Self-Close Two Handle Lavatory Faucet Vandal-Resistant Lever Handles Replaceable Seats 3-Hole 4" Installation Brass Pop-Up Drain Assembly 1.5 GPM Flow Rate	Polished Chrome	6	\$279.00
	İ	3137-AN2	Slow-Close Two Handle Lavatory Faucet Push Handles	Polished Chrome	6	\$206.00
		3137-AVN2*	 Yush Hardies 3-Hole 4" Installation 1.5 GPM Flow Rate *Vandal Resistant 0.5 GPM Flow Rate Note: New ADA Compliant Cartridge and Handle Kit (CS-49016C,H,P) Fits Old/New Slow Close Faucets. 	Polished Chrome	6	\$209.00
		3137-DAN2	Slow-Close Two Handle Lavatory Faucet	Polished Chrome	6	\$238.00
	Ŀ.	3137-DAVN2*	 Push Handles 3-Hole 4" Installation Brass Pop-Up Drain Assembly 1.5 GPM Flow Rate *Vandal Resistant 0.5 GPM Flow Rate Note: New ADA Compliant Cartridge and Handle Kit (CS-49016C,H,P) Fits Old/New Slow Close Faucets. 	Polished Chrome	6	\$241.00
		1177-A	Two Handle Shelf Back Lavatory Faucet	Polished Chrome	6	\$134.30
	Ŀ	1177-DA*	Canopy Handles Replaceable Seats 3-Hole 4" to 6" Installation 1.5 GPM Flow Rate *Brass Pop-Up Drain Assembly	Polished Chrome	6	\$166.30
		1178-A	Two Handle Slant Back Lavatory Faucet	Polished Chrome	6	\$167.50
	Ė.	1178-DA*	Canopy Handles 45-Degree Slant Back Spout Replaceable Seats 3-Hole 4" to 6" Installation 1.5 GPM Flow Rate *Brass Pop-Up Drain Assembly	Polished Chrome	6	\$199.50
		1125-A	Two Handle Widespread Lavatory Faucet Round Metal Handles	Polished Chrome	6	\$149.00
Ň		81125-A*	4-1/2" Low Profile Spout Flexible Hose Connections Replaceable Seats 3-Hole 6" to 24" Installation With Hole Cover *Ceramic Disc Cartridges	Polished Chrome	6	\$159.50
		1125-DA	Two Handle Widespread Lavatory Faucet Round Metal Handles	Polished Chrome	6	\$179.00
		81125-DA*	4-1/2" Low Profile Spout Flexible Hose Connections Replaceable Seats 3-Hole 6" to 24" Installation Brass Pop-Up Drain Assembly *Ceramic Disc Cartridges	Polished Chrome	6	\$189.50

Applicable products meet California AB1953 / Vermont S152 legislation

Central Brass faucets feature aerators that meet ANSI/ASME A112.18.1 flow requirements of 2.0 GPM

FAUCETS

LAVATORY

		Model#	Description	Finish	Case	Price
		1172-11AEL-Q	Two Handle Widespread Lavatory Faucet 6" Elbow Handles with Color-Coded Indexes 4-1/2" Low Profile Spout Flexible Hose Connections Quarter-Turn Stems Replaceable Seats 3-Hole 6" to 24" Installation 1.5 GPM Flow Rate	Polished Chrome	6	\$203.00
	Ŀ.	1172-D11AEL-Q	Two Handle Widespread Lavatory Faucet 6" Elbow Handles with Color-Coded Indexes 4-1/2" Low Profile Spout Flexible Hose Connections Quarter-Turn Stems Replaceable Seats 3-Hole 6" to 24" Installation Brass Pop-Up Drain Assembly 1.5 GPM Flow Rate	Polished Chrome	6	\$235.00
		1172-11AELS-Q	Two Handle Widespread Lavatory Faucet 4" Wrist Blade Handles with Color-Coded Indexes	Polished Chrome	6	\$198.00
		81172-11AELS*	4-1/2" Low Profile Spout Flexible Hose Connections Quarter-Turn Stems Replaceable Seats 3-Hole 6" to 24" Installation 1.5 GPM Flow Rate *Ceramic Disc Cartridges	Polished Chrome	6	\$208.50
		1172-D11AELS-Q	Two Handle Widespread Lavatory Faucet 4" Wrist Blade Handles with Color-Coded Indexes	Polished Chrome	6	\$229.50
	Ē	81172-D11AELS*	4-1/2" Low Profile Spout Flexible Hose Connections Quarter-Turn Stems Replaceable Seats 3-Hole 6" to 24" Installation Brass Pop-Up Drain Assembly 1.5 GPM Flow Rate *Ceramic Disc Cartridges	Polished Chrome	6	\$240.00
	ĺ	81172-12AL1	Two Handle Widespread Lavatory Faucet	Polished Chrome	6	\$260.50
		81172-12AL1-BN	Lever Handles 5-7/16" 'C' Style Spout Flexible Hose Connections Ceramic Disc Cartridges 3-Hole 6" to 24" Installation 1.5 GPM Flow Rate	PVD Brushed Nickel	6	\$312.00
		81172-D12AL1	Two Handle Widespread Lavatory Faucet	Polished Chrome	6	\$292.50
	Ŀ	81172-D12AL1-BN	Lever Handles 5-7/16" 'C' Style Spout Flexible Hose Connections Ceramic Disc Cartridges 3-Hole 6" to 24" Installation Brass Pop-Up Drain Assembly 1.5 GPM Flow Rate	PVD Brushed Nickel	6	\$350.50

Applicable products meet California AB1953 / Vermont S152 legislation Central Brass faucets feature aerators that meet ANSI/ASME A112.18.1 flow requirements of 2.0 GPM

LAVATORY FAUCETS

		Model#	Description	Finish	Case	Price
		81172-12AC1	Two Handle Widespread Lavatory Faucet	Polished Chrome	6	\$271.00
i		81172-12AC1-BN	Cross Handles 5-7/16" 'C' Style Spout Flexible Hose Connections Ceramic Disc Cartridges 3-Hole 6" to 24" Installation 1.5 GPM Flow Rate	PVD Brushed Nickel	6	\$324.50
		81172-D12AC1	Two Handle Widespread Lavatory Faucet	Polished Chrome	6	\$303.00
		81172-D12AC1-BN	Cross Handles 5-7/16" 'C' Style Spout Flexible Hose Connections Ceramic Disc Cartridges 3-Hole 6" to 24" Installation Brass Pop-Up Drain Assembly 1.5 GPM Flow Rate	PVD Brushed Nickel	6	\$363.00
		3127-12AN1	Slow-Close Two Handle Widespread Lavatory	Polished Chrome	6	\$290.50
		3127-12AVN1*	Faucet Push Handles 5-7/16" 'C' Style Spout Flexible Hose Connections 3-Hole 6" to 24" Installation No Lift Rod Hole 1.5 GPM Flow Rate	Polished Chrome	6	\$293.50
			*Vandal Resistant 0.5 GPM Flow Rate Note: New ADA Compliant Cartridge and Handle Kit			
			(CS-49017C,H,P) Fits Old/New Slow Close Faucets.			
		3127-D12AN1	Slow-Close Two Handle Widespread Lavatory	Polished Chrome	6	\$322.50
•	Ŀ	3127-D12AVN1*	Push Handles 5-7/16" 'C' Style Spout Flexible Hose Connections 3-Hole 6" to 24" Installation Brass Pop-Up Drain Assembly 1.5 GPM Flow Rate *Vandal Resistant 0.5 GPM Flow Rate Note: New ADA Compliant Cartridge and Handle Kit (CS-49017C,H,P) Fits Old/New Slow Close Faucets.	Polished Chrome	6	\$325.50
		3127-AN1	Slow-Close Two Handle Widespread Lavatory	Polished Chrome	6	\$270.00
		3127-AVN1*	Faucet Push Handles 4-1/2" Low Profile Spout Flexible Hose Connections 3-Hole 6" to 24" Installation No Lift Rod Hole 1.5 GPM Flow Rate *Vandal Resistant 0.5 GPM Flow Rate Note: New ADA Compliant Cartridge and Handle Kit (CS-49017C,H,P) Fits Old/New Slow Close Faucets.	Polished Chrome	6	\$273.00
		3127-DAN1	Slow-Close Two Handle Widespread Lavatory	Polished Chrome	6	\$302.00
		3127-DAVN1*	Push Handles Push Handles 4-1/2" Low Profile Spout Flexible Hose Connections 3-Hole 6" to 24" Installation Brass Pop-Up Drain Assembly 1.5 GPM Flow Rate *Vandal Resistant 0.5 GPM Flow Rate	Polished Chrome	6	\$305.00
	Ŀ		Note: New ADA Compliant Cartridge and Handle Kit (CS-49017C,H,P) Fits Old/New Slow Close Faucets.			

Applicable products meet California AB1953 / Vermont S152 legislation

Central Brass faucets feature aerators that meet ANSI/ASME A112.18.1 flow requirements of 2.0 GPM

FAUCETS

Visit us on the web: www.centralbrass.com

LAVATORY

SINGLE BASIN FAUCETS

		Model#	Description	Finish	Case	Price
		0239-P	Single Handle Basin Faucet 4-Arm Handle With Optional Red/Blue Indexes	Polished Chrome	6	\$49.50
		0239-AP*	1/2-14 NPS Male Inlet x 2-1/4" Long Replaceable Seat 1-Hole Installation *1.5 GPM Flow Rate	Polished Chrome	6	\$53.50
		0239-C4C		Polished Chrome	6	\$62.00
- IF		0239-C4P	Plain End	Polished Chrome	6	\$62.00
		0239-C4H	1/2-14 NPS Male Inlet x 2-1/4" Long Replaceable Seat	Polished Chrome	6	\$62.00
		0239-AC4C*	1-Hole Installation *1.5 GPM Flow Rate	Polished Chrome	6	\$71.00
		0239-AC4P*		Polished Chrome	6	\$71.00
		0239-AC4H*		Polished Chrome	6	\$71.00
		0255-C	Self-Close Single Handle Basin Faucet	Polished Chrome	6	\$73.40
		0255-P	i idin Elia	Polished Chrome	6	\$73.40
		0255-H	 1/2-14 NPS Male Inlet x 2-1/4" Long Replaceable Seat 	Polished Chrome	6	\$73.40
Concer -		0255-AC*	*1.5 GPM Flow Rate	Polished Chrome	6	\$80.50
		0255-AP*		Polished Chrome	6	\$80.50
		0255-AH*		Polished Chrome	6	\$80.50
Suffix #		V	Vandal-Resistant Cap (0255 and 0255-A Only)	•		\$3.30
		0355-AN2C	Slow-Close Single Handle Basin Faucet	Polished Chrome	6	\$114.50
		0355-AN2P	1/2-14 NPS Male Inlet x 2-1/4" Long	Polished Chrome	6	\$114.50
1		0355-AN2H	 1-Hole Installation 1.5 GPM Flow Rate 	Polished Chrome	6	\$114.50
Ke		0355-AVN2C*	*Vandal Resistant 0.5 GPM Flow Rate	Polished Chrome	6	\$117.50
	•	0355-AVN2P*	Note: New ADA Compliant Cartridge and Handle Kit (CS-49016C,H,P) Fits Old/New Slow Close Faucets.	Polished Chrome	6	\$117.50
	G	0355-AVN2H*]	Polished Chrome	6	\$117.50
		0356-AN2C	Deluxe Slow-Close Single Handle Basin Faucet	Polished Chrome	6	\$136.00
		0356-AN2P	Push Handle 1/2-14 NPS Male Inlet x 2-1/4" Long	Polished Chrome	6	\$136.00
		0356-AN2H	1-Hole Installation 1.5 GPM Flow Rate	Polished Chrome	6	\$136.00
		0356-AVN2C*	*Vandal Resistant 0.5 GPM Flow Rate	Polished Chrome	6	\$139.00
	•	0356-AVN2P*	Note: New ADA Compliant Cartridge and Handle Kit (CS-49016C,H,P) Fits Old/New Slow Close Faucets.	Polished Chrome	6	\$139.00
	Ŀ	0356-AVN2H*		Polished Chrome	6	\$139.00

Applicable products meet California AB1953 / Vermont S152 legislation Central Brass faucets feature aerators that meet ANSI/ASME A112.18.1 flow requirements of 2.0 GPM

SINGLE BASIN FAUCETS

Tub & shower sets available in standard canopy, cross, and lever handle styles. Pick the handle option that's right for you.

<u> </u>			
ver handle styles. Pick the handle o	ption that's right for you	I.	
oss Handle (C3) Lever H	landle (L3)		
tion	Finish	Case	Price
e Valve Set andles	Polished Chrome	8	\$86.75

	Ca	nopy Handle	Cross Handle (C3) Lever H	landle (L3)		
		Model#	Description	Finish	Case	Price
		0805 (Canopy Option Left)	Two Handle Valve Set Canopy Handles Replaceable Seats 1/2" CXC Inlets 8" Centers Built-in Transfer Valve, Brass Plug Included	Polished Chrome	8	\$86.75
		80805	Same as 0805 with Ceramic Disc Cartridges	Polished Chrome	8	\$101.25
		80805-L3	Same as 80805 with Lever Handles	Polished Chrome	8	\$165.25
		80805-C3	Same as 80805 with Cross Handles	Polished Chrome	8	\$177.25
		0808-Z (Canopy Option Left)	Two Handle Tub Set Canopy Handles Replaceable Seats 1/2" CXC Inlets 8" Centers 1/2" IPS & Slip-on Combo Tub Spout Built-in Transfer Valve, Brass Plug Included	Polished Chrome	8	\$108.40
		0808	Same as 0808-Z with Cast Brass Tub Spout	Polished Chrome	8	\$138.40
		80808-Z	Same as 0808-Z with Ceramic Disc Cartridges	Polished Chrome	8	\$122.90
		80808-ZL3	Same as 80808-Z with Lever Handles	Polished Chrome	8	\$185.75
		80808-ZC3	Same as 80808-Z with Cross Handles	Polished Chrome	8	\$197.75
3		0826 (Canopy Option Left)	Two Handle Shower Set Canopy Handles Replaceable Seats Shower Head, Arm & Flange 1/2" CXC Inlets 8" Centers Built-in Transfer Valve, Brass Plug Included	Polished Chrome	8	\$117.75
	-	80826	Same as 0826 with Ceramic Disc Cartridges	Polished Chrome	8	\$132.25
		80826-L3	Same as 80826 with Lever Handles	Polished Chrome	8	\$196.25
		80826-C3	Same as 80826 with Cross Handles	Polished Chrome	8	\$208.25

Tub & shower sets available in Brushed Nickel. Call for pricing and availability.

TUB

&

All L3 Lever Handles for Central Brass Tub & Showers are ADA Compliant Central Brass showerheads meet ANSI/ASME A112.18.1 flow requirements of maximum 2.5 GPM

SETS

O W E R

SH

Tub & shower sets available in standard canopy, cross, and lever handle styles. Pick the handle option that's right for you.

	Model#	Description	Finish	Case	Price
	0897 (Canopy Option Left)	Two Handle Tub & Shower Set Canopy Handles Replaceable Seats Shower Head, Arm & Flange 1/2" CXC Inlets 8" Centers 1/2" IPS & Slip-on Combo Diverter Tub Spout Built-in Transfer Valve	Polished Chrome	8	\$143.50
	80897	Same as 0897 with Ceramic Disc Cartridges	Polished Chrome	8	\$158.00
A.	80897-L3	Same as 80897 with Lever Handles	Polished Chrome	8	\$222.00
	80897-C3	Same as 80897 with Cross Handles	Polished Chrome	8	\$234.00

Tub & shower sets available in Brushed Nickel. Call for pricing and availability.

All L3 Lever Handles for Central Brass Tub & Showers are ADA Compliant Central Brass showerheads meet ANSI/ASME A112.18.1 flow requirements of maximum 2.5 GPM

TUB & SHOWER SETS

Tub & shower sets available in standard canopy, cros

DEIS			
ss, and lever handle styles. Pick the handle o	ption that's right for you		
Cross Handle (C3) Lever H	landle (L3)		
Description	Finish	Case	Price
Three Handle Valve Set Canopy Handles Replaceable Seats 1/2" CXC Inlets 8" Centers	Polished Chrome	8	\$108.75
Same as 0850 with Ceramic Disc Cartridges	Polished Chrome	8	\$123.25
Same as 80850 with Lever Handles	Polished Chrome	8	\$218.75

	Canopy Handle	Cross Handle (C3) Lever	Handle (L3)		
	Model#	Description	Finish	Case	Price
	0850	Three Handle Valve Set Canopy Handles Replaceable Seats 1/2" CXC Inlets 8" Centers	Polished Chrome	8	\$108.75
	80850	Same as 0850 with Ceramic Disc Cartridges	Polished Chrome	8	\$123.25
	80850-L3 (Lever Option Left)	Same as 80850 with Lever Handles	Polished Chrome	8	\$218.75
	80850-C3	Same as 80850 with Cross Handles	Polished Chrome	8	\$237.25
	0858	Three Handle Tub Set Canopy Handles 1/2" CXC Inlets Replaceable Seats 8" Centers 1/2" IPS BrassTub Spout	Polished Chrome	8	\$160.50
e e e e e e e e e e e e e e e e e e e	0858-Z	With 1/2" IPS & Slip-on Combo Tub Spout	Polished Chrome	8	\$130.50
-	80858	Same as 0858 with Ceramic Disc Cartridges	Polished Chrome	8	\$175.00
	80858-L3 (Lever Option Left)	Same as 80858 with Lever Handles	Polished Chrome	8	\$265.00
	80858-C3	Same as 80858 with Cross Handles	Polished Chrome	8	\$283.50
	0868	Three Handle Tub & Shower Set Canopy Handles Shower Head, Arm & Flange 1/2" CXC Inlets Replaceable Seats 8" Centers 1/2" IPS Brass Tub Spout	Polished Chrome	8	\$190.76
	0868-Z	With 1/2" IPS & Slip-on Combo Tub Spout	Polished Chrome	8	\$160.25
V	80868	Same as 0868 with Ceramic Disc Cartridges	Polished Chrome	8	\$205.30
	80868-L3 (Lever Option Left)	Same as 80868 with Lever Handles	Polished Chrome	8	\$296.00
	80868-C3	Same as 80868 with Cross Handles	Polished Chrome	8	\$314.50

TUB

&

All L3 Lever Handles for Central Brass Tub & Showers are ADA Compliant Central Brass showerheads meet ANSI/ASME A112.18.1 flow requirements of maximum 2.5 GPM

SETS

O W E R

Λ

Tub & shower sets available in standard canopy, cross, and lever handle styles. Pick the handle option that's right for you.

	Model#	Description	Finish	Case	Price
	0905	Two Handle Valve Set Canopy Handles 1/2" IP Union Inlets Replaceable Seats 8" Centers Built-in Transfer Valve, Brass Plug Included	Polished Chrome	8	\$95.25
	80905	Same as 0905 with Ceramic Disc Cartridges	Polished Chrome	8	\$109.75
	80905-L3	Same as 80905 with Lever Handles	Polished Chrome	8	\$173.75
	80905-C3 (Cross Option Left)	Same as 80905 with Cross Handles	Polished Chrome	8	\$185.75
	0908-Z	Two Handle Tub Set Canopy Handles 1/2" IP Union Inlets Replaceable Seats 8" Centers 1/2" IPS & Slip-on Combo Tub Spout Built-in Transfer Valve, Brass Plug Included	Polished Chrome	8	\$116.35
	0908	Same as 0908-Z with Cast Brass Tub Spout	Polished Chrome	8	\$146.35
(F)	80908-Z	Same as 0908-Z with Ceramic Disc Cartridges	Polished Chrome	8	\$130.85
	80908-ZL3	Same as 80908-Z with Lever Handles	Polished Chrome	8	\$194.25
	80908-ZC3 (Cross Option Left)	Same as 80908-Z with Cross Handles	Polished Chrome	8	\$206.25
3	0926	Two Handle Shower Set Canopy Handles Shower Head, Arm & Flange 1/2" IP Union Inlets Replaceable Seats 8" Centers Built-in Transfer Valve, Brass Plug Included	Polished Chrome	8	\$126.25
0	80926	Same as 0926 with Ceramic Disc Cartridges	Polished Chrome	8	\$140.75
	80926-L3	Same as 80926 with Lever Handles	Polished Chrome	8	\$204.75
	80926-C3 (Cross Option Left)	Same as 80926 with Cross Handles	Polished Chrome	8	\$216.75
	0997	Two Handle Tub & Shower Set Canopy Handles Shower Head, Arm & Flange 1/2" IP Union Inlets Replaceable Seats 8" Centers 1/2" IPS & Slip-on Combo Diverter Tub Spout Built-in Transfer Valve	Polished Chrome	8	\$152.00
	80997	Same as 0997 with Ceramic Disc Cartridges	Polished Chrome	8	\$166.50
	80997-L3	Same as 80997 with Lever Handles	Polished Chrome	8	\$230.50
to -	80997-C3 (Cross Option Left)	Same as 80997 with Cross Handles	Polished Chrome	8	\$242.50
Suffix #	С	1/2-Copper Sweat Unions (1875-C)			\$2.30

Tub & shower sets available in Brushed Nickel. Call for pricing and availability.

All L3 Lever Handles for Central Brass Tub & Showers are ADA Compliant Central Brass showerheads meet ANSI/ASME A112.18.1 flow requirements of maximum 2.5 GPM

TUB & SHOWER SETS

Tub & shower sets available in standard canopy, cross, and lever handle styles. Pick the handle option that's right for you.

	Canopy Handle	Cross Handle (C3)	Lever Handle (L3)		
	Model#	Description	Finish	Case	Price
	0950	Three Handle Valve Set Canopy Handles 1/2" IP Union Inlets Replaceable Seats 8" Centers	Polished Chrome	8	\$116.75
	80950	Same as 0950 with Ceramic Disc Cartridge	es Polished Chrome	8	\$131.25
	80950-L3	Same as 80950 with Lever Handles	Polished Chrome	8	\$226.75
	80950-C3 (Cross Option	Left)	Polished Chrome	8	\$245.25
	0958	Three Handle Tub Set Canopy Handles 1/2" IP Union Inlets Replaceable Seats 8" Centers 1/2" IPS Brass Tub Spout	Polished Chrome	8	\$167.33
	0958-Z	With 1/2" IPS & Slip-on Combo Tub Spout	Polished Chrome	8	\$137.33
	80958	Same as 0958 with Ceramic Disc Cartridge	es Polished Chrome	8	\$181.90
	80958-L3	Same as 80958 with Lever Handles	Polished Chrome	8	\$273.00
	80958-C3 (Cross Option	Left)	Polished Chrome	8	\$291.50
3	0968	Three Handle Tub & Shower Set Canopy Handles Shower Head, Arm & Flange 1/2" IP Union Inlets Replaceable Seats 8" Centers 1/2" IPS Brass Tub Spout	Polished Chrome	8	\$197.90
	0968-Z	With 1/2" IPS & Slip-on Combo Tub Spout	Polished Chrome	8	\$168.25
	80968	Same as 0968 with Ceramic Disc Cartridge		8	\$212.40
	80968-L3	Same as 80968 with Lever Handles	Polished Chrome	8	\$304.00
	80968-C3 (Cross Option	Left) Same as 80968 with Cross Handles	Polished Chrome	8	\$322.50

Tub & shower sets available in Brushed Nickel. Call for pricing and availability.

All L3 Lever Handles for Central Brass Tub & Showers are ADA Compliant Central Brass showerheads meet ANSI/ASME A112.18.1 flow requirements of maximum 2.5 GPM

TUB & SHOWER SETS

Tub & shower sets available in standard canopy, cross, and lever handle styles. Pick the handle option that's right for you.

	Model#	Description	Finish	Case	Price
	0951	Three Handle Valve Set Canopy Handles 1/2" IP Union Inlets Replaceable Seats 11" Centers	Polished Chrome	8	\$147.25
	80951	Same as 0951 with Ceramic Disc Cartridges	Polished Chrome	8	\$161.75
	80951-L3 (Lever Option Left)	Same as 80951 with Lever Handles	Polished Chrome	8	\$257.25
	80951-C3	Same as 80951 with Cross Handles	Polished Chrome	8	\$275.75
	0961	Three Handle Tub Set Canopy Handles 1/2" IP Union Inlets Replaceable Seats 11" Centers 1/2" IPS Brass Tub Spout	Polished Chrome	8	\$196.75
	0961-Z	With 1/2" IPS & Slip-on Combo Tub Spout	Polished Chrome	8	\$166.75
	80961	Same as 0961 with Ceramic Disc Cartridges	Polished Chrome	8	\$211.25
	80961-L3 (Lever Option Left)	Same as 80961 with Lever Handles	Polished Chrome	8	\$303.50
	80961-C3	Same as 80961 with Cross Handles	Polished Chrome	8	\$322.00
3	0971	Three Handle Tub & Shower Set Canopy Handles Shower Head, Arm & Flange 1/2" IP Union Inlets Replaceable Seats 11" Centers 1/2" IPS Brass Tub Spout	Polished Chrome	8	\$228.00
	0971-Z	With 1/2" IPS & Slip-on Combo Tub Spout	Polished Chrome	8	\$198.00
	80971	Same as 0971 with Ceramic Disc Cartridges	Polished Chrome	8	\$242.50
	80971-L3 (Lever Option Left)	Same as 80971 with Lever Handles	Polished Chrome	8	\$334.50
	80971-C3	Same as 80971 with Cross Handles	Polished Chrome	8	\$353.00
Suffix #	С	1/2-Copper Sweat Unions (1875-C)			\$2.30

Tub & shower sets available in Brushed Nickel. Call for pricing and availability.

ΤUΒ

&

All L3 Lever Handles for Central Brass Tub & Showers are ADA Compliant Central Brass showerheads meet ANSI/ASME A112.18.1 flow requirements of maximum 2.5 GPM

SETS

WER

SH

Tub & shower sets available in standard canopy, cross, and lever handle styles. Pick the handle option that's right for you.

	Model#	Description	Finish	Case	Price
	6056 (Canopy Option Left)	Two Handle Valve Set Canopy Handles 1/2" IP Union Inlets Replaceable Seats 6" Centers Built-in Transfer Valve, Brass Plug Included	Polished Chrome	8	\$86.50
	86056	Same as 6056 with Ceramic Disc Cartridges	Polished Chrome	8	\$101.00
	86056-L3	Same as 86056 with Lever Handles	Polished Chrome	8	\$164.75
	86056-C3	Same as 86056 with Cross Handles	Polished Chrome	8	\$176.75
	6086-Z (Canopy Option Left)	Two Handle Tub Set Canopy Handles 1/2" IP Union Inlets Replaceable Seats 6" Centers 1/2" IPS & Slip-on Combo Tub Spout Built-in Transfer Valve, Brass Plug Included	Polished Chrome	8	\$106.75
-	86086-Z	Same as 6086-Z with Ceramic Disc Cartridges	Polished Chrome	8	\$121.25
	86086-ZL3	Same as 86086-Z with Lever Handles	Polished Chrome	8	\$185.25
	86086-ZC3	Same as 86086-Z with Cross Handles	Polished Chrome	8	\$197.25
	6266 (Canopy Option Left)	Two Handle Shower Set Canopy Handles Shower Head, Arm & Flange 1/2" IP Union Inlets Replaceable Seats 6" Centers Built-in Transfer Valve, Brass Plug Included	Polished Chrome	8	\$117.25
	86266	Same as 6266 with Ceramic Disc Cartridges	Polished Chrome	8	\$131.75
	86266-L3	Same as 86266 with Lever Handles	Polished Chrome	8	\$195.75
	86266-C3	Same as 86266 with Cross Handles	Polished Chrome	8	\$207.75
	6076 (Canopy Option Left)	Two Handle Tub & Shower Set Canopy Handles Shower Head, Arm & Flange 1/2" IP Union Inlets Replaceable Seats 6" Centers 1/2" IPS & Slip-on Combo Diverter Tub Spout Built-in Transfer Valve	Polished Chrome	8	\$143.00
	86076	Same as 6076 with Ceramic Disc Cartridges	Polished Chrome	8	\$157.50
To and the second secon	86076-L3	Same as 86076 with Lever Handles	Polished Chrome	8	\$221.50
	86076-C3	Same as 86076 with Cross Handles	Polished Chrome	8	\$233.50

Tub & shower sets available in Brushed Nickel. Call for pricing and availability.

All L3 Lever Handles for Central Brass Tub & Showers are ADA Compliant Central Brass showerheads meet ANSI/ASME A112.18.1 flow requirements of maximum 2.5 GPM

TUB & SHOWER SETS

TUB & SHOWER TRIM KITS

Tub & shower sets available in standard canopy, cross, and lever handle styles. Pick the handle option that's right for you.

		Canopy Handle	Cross Handle (C3) Lever Ha	andle (L3)		
		Model#	Description	Finish	Case	Price
Æ		TC-2 (Canopy Option Left)	Two Handle Tub And Shower Trim Kit Canopy Handles & Escutcheons	Polished Chrome	6	\$51.10
		TC-2-BN	Shower Head, Arm & Flange 1/2" IPS Slip-on Combo Diverter Tub Spout	PVD Brushed Nickel	6	\$83.30
		TCR-2*	*With repair kits K-3-CT	Polished Chrome	6	\$61.10
	\$	TCR-2-BN*		PVD Brushed Nickel	6	\$93.30
i de la companya de l		TC-2-L3	Same as TC-2 with Lever Handles, Dual Function	Polished Chrome	6	\$180.30
B		(Lever Option Left)	Shower Head, Cuttable Corner Stems & Nipples			
		TC-2-L3-BN		PVD Brushed Nickel	6	\$188.00
Carlos Contraction		TC-2-C3	Same as TC-2 with Cross Handles, Dual Function Shower Head, Cuttable Corner Stems & Nipples	Polished Chrome	6	\$193.70
		TC-2-C3-BN		PVD Brushed Nickel	6	\$200.70
a,		TC-3 (Canopy Option Left)	Three Handle Tub And Shower Trim Kit Canopy Handles & Escutcheons	Polished Chrome	6	\$68.70
		TC-3-BN	Shower Head, Arm & Flange 1/2" IPS & Slip-on Combo Tub Spout	PVD Brushed Nickel	6	\$103.70
		TCR-3*	*With repair kits K-3-CT / K-3-DT	Polished Chrome	6	\$78.70
		TCR-3-BN*		PVD Brushed Nickel	6	\$113.70
7			•			

All L3 Lever Handles for Central Brass Tub & Showers are ADA Compliant Central Brass showerheads meet ANSI/ASME A112.18.1 flow requirements of maximum 2.5 GPM

HOWER TRIM KITS

ΤUΒ

&

TUB & SHOWER TRIM KITS

Tub & shower sets available in standard canopy, cross, and lever handle styles. Pick the handle option that's right for you.

	Model#	Description	Finish	Case	Price
A	TC-3-L3 (Lever Option Left)	Same as TC-3 with Lever Handles, Dual Function Shower Head, Cuttable Corner/ Diverter Stems &	Polished Chrome	6	\$229.80
	TC-3-L3-BN	Nipples	PVD Brushed Nickel	6	\$232.20
17	TC-3-C3	Same as TC-3 with Cross Handles, Dual Function	Polished Chrome	6	\$240.70
	TC-3-C3-BN	 Shower Head, Cuttable Corner/ Diverter Stems & Nipples 	PVD Brushed Nickel	6	\$251.45
	T-3	Three Handle Trim Kit Canopy Handles & Escutcheons	Polished Chrome	6	\$48.30
	T-3-BN		PVD Brushed Nickel	6	\$63.10
	T-3-L3	Same as T-3 with Lever Handles, Cuttable Corner/ Diverter Stems & Nipples	Polished Chrome	6	\$145.00
	T-3-L3-BN		PVD Brushed Nickel	6	\$154.50
	T-3-C3 (Cross Option Left)	Same as T-3 with Cross Handles, Cuttable Corner/ Diverter Stems & Nipples	Polished Chrome	6	\$164.00
	T-3-C3-BN		PVD Brushed Nickel	6	\$173.00
	TR-3*	*With repair kits K-3-CT/ K-3-DT	Polished Chrome	6	\$58.30
	TR-3-BN*	-	PVD Brushed Nickel	6	\$73.10
	T-2	Two Handle Trim Kit	Polished Chrome	6	\$28.60
	T-2-BN	Canopy Handles & Escutcheons	PVD Brushed Nickel	6	\$39.50
	T-2-L3 (Lever Option Left)	Same as T-2 with Lever Handles, Cuttable Corner Stems & Nipples	Polished Chrome	6	\$97.00
	T-2-L3-BN		PVD Brushed Nickel	6	\$103.00
	T-2-C3	Same as T-2 with Cross Handles, Cuttable Corner Stems & Nipples	Polished Chrome	6	\$109.00
	T-2-C3-BN		PVD Brushed Nickel	6	\$115.50
	TR-2*	*With repair kits K-3-CT	Polished Chrome	6	\$39.60
	TR-2-BN*		PVD Brushed Nickel	6	\$49.50

All L3 Lever Handles for Central Brass Tub & Showers are ADA Compliant

KITS

Central Brass showerheads meet ANSI/ASME A112.18.1 flow requirements of maximum 2.5 GPM

TRIM

Visit us on the web: www.centralbrass.com

OWER

TUB

&

Model#	Description	Finish	Case	Price
1379	Two Handle Exposed Shower Set 4-Arm Handle 22-1/2" High Brass Riser Replaceable Seats 6" Centers Shower Head	Polished Chrome	6	\$218.00
1379-L	Two Handle Exposed Valve Set 4-Arm Handle Replaceable Seats 6" Centers	Polished Chrome	6	\$152.00
1380	Two Handle Exposed Shower Set 4-Arm Handle 22-1/2" High Brass Riser Replaceable Seats 8" Centers Shower Head	Polished Chrome	6	\$234.50
1380-L	Two Handle Exposed Valve Set 4-Arm Handle Replaceable Seats 8" Centers	Polished Chrome	6	\$170.50

Central Brass showerheads meet ANSI/ASME A112.18.1 flow requirements of maximum 2.5 GPM



Visit us on the web: www.centralbrass.com

	Model#	Description	Finish	Case	Price
	0477	Two Handle Utility Shower	Rough Brass	4	\$105.00
jan and the second seco	0477-RC	Lever Handles 22-1/2" High Galvanized Riser 1/2-14 NPSF (Dryseal) Female Inlets Shower Head and Soap Dish 3-1/2" Centers	Rough Chrome	4	\$110.00
Suffix #	С	1/2-Copper Sweat Unions (1875-C) Note: For 0477 C	Dnly		\$2.30
E.	0206	Two Handle Leg Tub Faucet Canopy Handles 3/4-14 NPS Male Inlets Replaceable Seat 2-Hole 3-3/8" Installation	Polished Chrome	6	\$58.50
E.	0208	Two Handle Leg Tub Faucet Canopy Handles 6-7/8" High Gooseneck Spout 3/4-14 NPS Male Inlets Replaceable Seat 2-Hole 3-3/8" Installation	Polished Chrome	6	\$71.00
j.	0209	Two Handle Leg Tub Faucet Canopy Handles 8-1/2" High Gooseneck Spout 3/4-14 NPS Male Inlets Replaceable Seat 2-Hole 3-3/8" Installation	Polished Chrome	6	\$80.50

Central Brass showerheads meet ANSI/ASME A112.18.1 flow requirements of maximum 2.5 GPM

TUB & SHOWER SPECIALTY

Model#	Description	Finish	Case	Price
0210	Two Handle Leg Tub Faucet Round Metal Handles 3/4-14 NPS Male Inlets Replaceable Seat 2-Hole 3-3/8" Installation Adjustable Flanges	Polished Chrome	6	\$71.00
0210-Q	Two Handle Leg Tub Faucet 4-Arm Handles 3/4-14 NPS Male Inlets Quarter-Turn Stems Replaceable Seat 2-Hole 3-3/8" Installation Adjustable Flanges	Polished Chrome	6	\$72.50
0211	Two Handle Leg Tub Faucet Round Metal Handles 3/4-14 NPS Male Inlets Replaceable Seat 2-Hole 2-1/2" to 8-1/2" Installation	Polished Chrome	6	\$131.00
0211-Q	Two Handle Leg Tub Faucet 4-Arm Handles 3/4-14 NPS Male Inlets Quarter-Turn Stems Replaceable Seat 2-Hole 2-1/2" to 8-1/2" Installation	Polished Chrome	6	\$132.50
1240	Cast Brass Shower Valve Canopy Handles Single By-pass 1/2-14 NPSF (Dryseal) Female Inlets Replaceable Seats Threaded Escutcheon	Polished Chrome	6	\$97.50

TUB & SHOWER SPECIALTY

	Model#	Description	Finish	Case	Price
	1246	Cast Brass Shower Corner Valve Canopy Handles 1/2-14 NPSF (Dryseal) Female Inlets Replaceable Seats	Polished Chrome	6	\$93.50
Suffix #	С	1/2-Copper Sweat Unions (1875-C)			\$2.30
	0334-1/2	Self-Close Shower Straight Stop Lever Handle 1/2-14 NPS Female Thread Replaceable Seat	Polished Chrome	6	\$70.00
	0335-1/2	Self-Close Shower Straight Stop Lever Handle With 18" Pull Chain 1/2-14 NPS Female Thread Replaceable Seat	Polished Chrome	6	\$72.40
Suffix #	V	Vandal-Resistant Cap	1		\$3.30

TUB & SHOWER SPECIALTY

BATH DRAINS

	Model#	Description	Finish	Case	Price
	1645	Multi-Tub Centralift Lift & Turn Drain 20-Guage 1-1/2" Drain Tubes Fits Most Tubs 14" To 16" High	Polished Chrome	6	\$97.60
	1645-17	Multi-Tub Centralift Lift & Turn Drain 17-Guage 1-1/2" Drain Tubes Fits Most Tubs 14" To 16" High	Polished Chrome	6	\$108.00
·	1645-CO	Multi-Tub Centralift Lift & Turn Drain Clean-out Ring Fits Most Tubs 14" To 16" High	Polished Chrome	6	\$108.00
	1645-XCO	Multi-Tub Centralift Lift & Turn Drain Clean-out Ring Cast Brass Nuts (3008-X) Fits Most Tubs 14" To 16" High	Polished Chrome	6	\$108.00
	1645-PR	Multi-Tub Centralift Lift & Turn Drain Heavy Pattern Combination Tee (3364) One Additional Slip Nut (3008-BP) & Slip Washer (149-RP) Fits Most Tubs 14" To 16" High Less Tailpiece for Philadelphia Regulation	Polished Chrome	6	\$100.90
	1645-P	Multi-Tub Centralift Lift & Turn Drain One Additional Slip Nut (3008-BP) & Slip Washer (149-RP) Fits Most Tubs 14" To 16" High Less Tailpiece for Philadelphia Regulation	Polished Chrome	6	\$97.10
	1645-S	Multi-Tub Centralift Lift & Turn Drain With Side Outlet Drain Fits Most Tubs 14" To 16" High	Polished Chrome	6	\$125.90
- And	1675	Multi-Tub Pop-Up Bath Drain Fits Most Tubs 14" To 16" High	Polished Chrome	6	\$117.20
	1675-PR	Multi-Tub Pop-Up Bath Drain Heavy Pattern Combination Tee (3364-R) One Additional Slip Nut (3008-BP) & Slip Washer (149-RP) Fits Most Tubs 14" To 16" High Less Tailpiece for Philadelphia Regulation	Polished Chrome	6	\$117.70

BATH DRAINS

BATH DRAINS

Model#	Description	Finish	Case	Price
1675-S	Multi-Tub Pop-Up Bath Drain With Side Outlet Drain Fits Most Tubs 14" To 16" High	Polished Chrome	6	\$138.70
1555	Multi-Tub Trip Lever Bath Drain Light Pattern Cast Brass Tee and Top Ell 20-Guage 1-1/2" Drain Tubes Fits Most Tubs 14" To 16" High	Polished Chrome	6	\$97.00
1655	Multi-Tub Trip Lever Bath Drain Heavy Pattern Tee and Top Ell Fits Most Tubs 14" To 16" High	Polished Chrome	6	\$99.80
1655-P	Multi-Tub Trip Lever Bath Drain Heavy Pattern Tee and Top Ell One Additional Slip Nut (3008-BP) & Slip Washer (149-RP) Fits Most Tubs 14" To 16" High Less Tailpiece for Philadelphia Regulation	Polished Chrome	6	\$99.80
1655-X	Multi-Tub Trip Lever Bath Drain Heavy Pattern Tee and Top Ell Cast Brass Nuts (3008-X) Fits Most Tubs 14" To 16" High	Polished Chrome	6	\$103.80
1655-X1817	Multi-Tub Trip Lever Bath Drain Heavy Pattern Tee and Top Ell 18" Overflow Tube & 9-9/16" Shoe Tube Cast Brass Nuts (3008-X) Fits Most Tubs Up To 24" High Fits Many 17-Gauge Whirpool Tubs	Polished Chrome	6	\$122.63
1665-WX	Multi-Tub Trip Lever Bath Drain Heavy Pattern Tee and Top Ell Plug Body with Brass Nuts With Weep Holes Fits Most Tubs 14" To 16" High	Polished Chrome	6	\$110.10
1665-XP17	Multi-Tub Trip Lever Bath Drain Heavy Pattern Tee and Top Ell 17-Guage 1-1/2" Drain Tubes One Additional Slip Nut (3008-BP) & Slip Washer (149-RP) Fits Most Tubs 14" To 16" High Less Tailpiece for Philadelphia Regulation	Polished Chrome	6	\$127.60

BATH DRAINS

BATH DRAIN TRIM-KITS

		Model#	Description	Finish	Case	Price
		CS-66001	Trim Kit for 1645 Bath Drain Series	Polished Chrome	30	\$35.50
	• •)	CS-66001-BN		PVD Brushed Nickel	30	\$38.50
		CS-66002	Trim Kit for 1675 Bath Drain Series	Polished Chrome	30	\$37.00
		CS-66002-BN		PVD Brushed Nickel	30	\$39.50
		CS-66003	Trim Kit for 1555 and 1655 Bath Drain Series	Polished Chrome	30	\$31.50
	PAO)	CS-66003-BN		PVD Brushed Nickel	30	\$33.50
		CS-66004	Trim Kit for 1665 Bath Drain Series	Polished Chrome	30	\$32.00
		CS-66004-BN		PVD Brushed Nickel	30	\$35.00
1000						

BATH DRAIN TRIM-KITS

	Model#	Description	Finish	Case	Price
	0084-GSA	Two Handle Cast Brass Bar/Laundry Faucet	Polished Chrome	6	\$111.50
F	80084-GSA*	Canopy Handles 4-3/32" Gooseneck Swivel Spout Replaceable Seats 2 or 3-Hole 4" Installation 1.5 GPM Flow Rate *Ceramic Disc Cartridges	Polished Chrome	6	\$122.00
Ŀ	80084-GSA1L2	Two Handle Cast Brass Bar/Laundry Faucet Lever Handles 4-3/32" Gooseneck Swivel Spout Ceramic Disc Cartridges 2 or 3-Hole 4" Installation 1.5 GPM Flow Rate	Polished Chrome	6	\$203.85
	80084-GSA1C2	Two Handle Cast Brass Bar/Laundry Faucet Cross Handles 4-3/32" Gooseneck Swivel Spout Ceramic Disc Cartridges 2 or 3-Hole 4" Installation 1.5 GPM Flow Rate	Polished Chrome	6	\$214.55
	0084-GSAEL	Two Handle Cast Brass Bar/Laundry Faucet	Polished Chrome	6	\$142.50
Ŀ	80084-GSAEL*	6" Elbow Handles with Color-Coded Indexes 4-3/32" Gooseneck Swivel Spout Replaceable Seats 2 or 3-Hole 4" Installation 1.5 GPM Flow Rate *Ceramic Disc Cartridge	Polished Chrome	6	\$153.00
	0084-GSAELS	Two Handle Cast Brass Bar/Laundry Faucet 4" Wrist Blade Handles with Color-Coded Indexes	Polished Chrome	6	\$137.30
Ŀ	80084-GSAELS*	4-3/32" Gooseneck Swivel Spout Replaceable Seats 2 or 3-Hole 4" Installation 1.5 GPM Flow Rate *Ceramic Disc Cartridge	Polished Chrome	6	\$147.80

Applicable products meet California AB1953 / Vermont S152 legislation

Central Brass faucets feature aerators that meet ANSI/ASME A112.18.1 flow requirements of 2.0 GPM

FAUCETS

B A R

BAR / LAUNDRY FAUCETS

		Model#	Description	Finish	Case	Price
		0084-A	Two Handle Cast Brass Bar/Laundry Faucet	Polished Chrome	6	\$96.00
	Ŀ.	80084-A*	Canopy Handles 6" Tube Swivel Spout Replaceable Seats 2 or 3-Hole 4" Installation 1.5 GPM Flow Rate *Ceramic Disc Cartridges	Polished Chrome	6	\$106.50
	Ė.	80084-AELS	Two Handle Cast Brass Bar/Laundry Faucet 4" Wrist Blade Handles with Color-Coded Indexes 6" Tube Swivel Spout Ceramic Disc Cartridges 2 or 3-Hole 4" Installation 1.5 GPM Flow Rate	Polished Chrome	6	\$132.30
	Ŀ	0094-GSAEL	Two Handle Shell Type Bar/Laundry Faucet 6" Elbow Handles with Color-Coded Indexes 4-3/32" Gooseneck Swivel Spout Replaceable Seats 2 or 3-Hole 4" Installation 1.5 GPM Flow Rate	Polished Chrome	6	\$131.50
	Ġ.	0094-GSAELS	Two Handle Shell Type Bar/Laundry Faucet 4" Wrist Blade Handles with Color-Coded Indexes 4-3/32" Gooseneck Swivel Spout Replaceable Seats 2 or 3-Hole 4" Installation 1.5 GPM Flow Rate	Polished Chrome	6	\$126.30
	Ŀ.	0094-A	Two Handle Shell Type Bar/Laundry Faucet Canopy Handles 6" Tube Swivel Spout Replaceable Seats 2 or 3-Hole 4" Installation 1.5 GPM Flow Rate	Polished Chrome	6	\$85.00
		1	8-Inch Tube Spout with Aerator (SU-363-RA)			\$9.00
		2	10-Inch Tube Spout with Aerator (SU-363-JA)			\$14.00
		3	12-Inch Tube Spout with Aerator (SU-363-LA)			\$15.00
		4	14-Inch Tube Spout with Aerator (SU-363-MA)			\$15.50
		6	8-Inch Brass D-Spout with Aerator (SU-365-CA)			\$16.00
		8	7-1/4-Inch High-rise Spout with Aerator (SU-357-HSA	4)		\$43.30
		GRA	4-3/32-Inch Rigid Gooseneck Spout with Aerator (SU	I-157-GRA)		\$15.50
Suffix	#	GSA	4-3/32-Inch Swivel Gooseneck Spout with Aerator (S	U-157-GSA)		\$15.50
		GSA1	4-3/32-Inch Swivel Gooseneck Spout with Aerator (C	,		\$17.75
		KRA	5-1/2-Inch Rigid Gooseneck Spout with Aerator (SU-	157-KRA)		\$34.80
		KSA	5-1/2-Inch Swivel Gooseneck Spout with Aerator (SL	J-157-KSA)		\$35.30
		Н	Hose Adapter (PF-784-C)	-		\$1.30
		ELS	4-Inch Wrist Handles (G-4147-C,H) Color-coded Inde			\$25.80
		EL	6-Inch Elbow Handles (G-4149-C,H) Color-coded Inc	lexes		\$31.00
		Q	Quarter-Turn Stems (G-454-EL,ER)			\$1.80

Central Brass faucets feature aerators that meet ANSI/ASME A112.18.1 flow requirements of 2.0 GPM

BAR / LAUNDRY FAUCETS

	Model#	Description	Finish	Case	Price
	0280-AC	Single Handle Bar Faucet	Polished Chrome	6	\$107.00
Ŀ.	0280-AH	Canopy Handle 5" Cast Brass Spout 1/2-14 NPS Male inlet x 1-7/8" Long Replaceable Seat 1-Hole Installation 1.5 GPM Flow Rate	Polished Chrome	6	\$107.00
Ŀ	0280-GSAC	Single Handle Bar Faucet Canopy Handle 4-3/32" Gooseneck Swivel Spout 1/2-14 NPS Male inlet x 1-7/8" Long Replaceable Seat 1-Hole Installation Cold Only 1.5 GPM Flow Rate	Polished Chrome	6	\$116.50
	0281-AC	Single Handle Bar Faucet	Polished Chrome	6	\$92.50
Ġ	0281-AH	Canopy Handle 4-5/16" Gooseneck Rigid Spout 1/2-14 NPS Male inlet x 1-7/8" Long Replaceable Seat 1-Hole Installation 1.5 GPM Flow Rate	Polished Chrome	6	\$92.50
Ŷ	0282	Single Handle Dishwasher Faucet Canopy Handle 2-13/16" Rigid Spout 1/2-14 NPS Male inlet x 1-7/8" Long Replaceable Seat 1-Hole Installation 1.5 GPM Flow Rate	Polished Chrome	6	\$82.80

Applicable products meet California AB1953 / Vermont S152 legislation Central Brass faucets feature aerators that meet ANSI/ASME A112.18.1 flow requirements of 2.0 GPM



Visit us on the web: www.centralbrass.com

	Model#	Description	Finish	Case	Price
Ŀ	0284-A-Q	Two Handle Bar/Pantry Faucet Tear Drop Handles 5-1/8" Gooseneck Rigid Spout 1-1/16-14 NPS Male Thread Quarter-Turn Stems Replaceable Seats 1-Hole Installation Copper Supply Tubes 1.5 GPM Flow Rate	Polished Chrome	6	\$164.00
Ē	0285-A-Q	Two Handle Bar/Pantry Faucet Tear Drop Handles 5-9/16" Gooseneck Swivel Spout 1-1/16-14 NPS Male Thread Quarter-Turn Stems Replaceable Seats 1-Hole Installation Copper Supply Tubes 1.5 GPM Flow Rate	Polished Chrome	6	\$178.00
	0286-AC	Single Handle Bar Faucet Canopy Handle	Polished Chrome	6	\$80.50
	0286-AH	4-11/16" Gooseneck Rigid Spout 1/2-14 NPS Male inlet x 1-7/8" Long	Polished Chrome	6	\$80.50
	80286-AC*	Replaceable Seat 1-Hole Installation	Polished Chrome	6	\$85.50
Ġ	80286-AH*	1.5 GPM Flow Rate *Ceramic Disc Cartridges	Polished Chrome	6	\$85.50

Applicable products meet California AB1953 / Vermont S152 legislation Central Brass faucets feature aerators that meet ANSI/ASME A112.18.1 flow requirements of 2.0 GPM



Visit us on the web: www.centralbrass.com

	Model#	Description	Finish	Case	Price
1	0287-GSA	Two Handle Bar/Pantry Faucet	Polished Chrome	6	\$147.00
Ŀ.	80287-GSA*	Canopy Handles 4-3/32" Gooseneck Swivel Spout 1-1/16-14 NPS Male Thread Replaceable Seats 1-Hole Installation Copper Supply Tubes 1.5 GPM Flow Rate *Ceramic Disc Cartridges	Polished Chrome	6	\$148.50
Ġ.	0287-GSAELS-Q	Two Handle Bar/Pantry Faucet 4" Wrist Blade Handles with Color-Coded Indexes 4-3/32" Gooseneck Swivel Spout 1-1/16-14 NPS Male Thread Quarter-Turn Stems Replaceable Seats 1-Hole Installation Copper Supply Tubes 1.5 GPM Flow Rate	Polished Chrome	6	\$174.60
	0287-GRA	Two Handle Bar/Pantry Faucet Canopy Handles	Polished Chrome	6	\$147.00
Ġ	0287-GRA-Q*	4-3/32" Gooseneck Rigid Spout 1-1/16-14 NPS Male Thread Replaceable Seats 1-Hole Installation Copper Supply Tubes 1.5 GPM Flow Rate *Quarter-Turn Stems	Polished Chrome	6	\$148.80
Ŀ	0289-A	Two Handle Bar Faucet Canopy Handles 3-15/16" Gooseneck Rigid Spout 1-1/16-14 NPS Male Thread Replaceable Seats 1-Hole Installation Copper Supply Tubes 1.5 GPM Flow Rate	Polished Chrome	6	\$135.00

Applicable products meet California AB1953 / Vermont S152 legislation

Central Brass faucets feature aerators that meet ANSI/ASME A112.18.1 flow requirements of 2.0 GPM



GLASS FILLERS

Model#	Description	Finish	Case	Price
0393	Glass Filler Push Button Type 2-1/2" Gooseneck Rigid Spout 3/8-18 NPS Female Thread 1-Hole Installation	Polished Chrome	6	\$92.00
0394	Glass Filler Push Down Type 2-1/2" Gooseneck Rigid Spout 3/8-18 NPS Female Thread 1-Hole Installation	Polished Chrome	6	\$145.50
0395	Glass Filler Push Back Type 2-1/2" Gooseneck Rigid Spout 3/8-18 NPS Female Thread 1-Hole Installation	Polished Chrome	6	\$131.00

Applicable products meet California AB1953 / Vermont S152 legislation

GLASS FILLERS

Visit us on the web: www.centralbrass.com

LAUNDRY FAUCETS

		Model#	Description	Finish	Case	Price
	1	0465	Two Handle Laundry Faucet	Rough Brass	6	\$74.75
	Ŀ	80465*	Lever Handles 6" Tube Swivel Spout, Hose Thread 1/2-14 NPSF (Dryseal) Female Inlets 3-1/2" Centers / Replaceable Seats Straddle Legs *Ceramic Disc Cartridges	Rough Brass	6	\$85.25
	1	0466	Two Handle Laundry Faucet Lever Handles	Rough Brass	6	\$64.00
	Ŀ.	80466*	6" Tube Swivel Spout, Hose Thread Direct Sweat Inlets 3-1/2" Centers / Replaceable Seats Straddle Legs *Ceramic Disc Cartridges	Rough Brass	6	\$74.50
	Ŀ.	0468	Two Handle Laundry Faucet Lever Handles 6" Tube Swivel Spout, Hose Thread 1/2-14 NPSF (Dryseal) Female Inlets 3-1/2" Centers Extended Straddle Legs	Rough Brass	6	\$95.50
	Ŀ.	0469	Two Handle Laundry Faucet Lever Handles 6" Tube Swivel Spout, Hose Thread 1/2-14 NPSF (Dryseal) Female Inlets 3-1/2" Centers Extended Hole Mount Legs	Rough Brass	6	\$102.50
	Ŀ.	0470	Two Handle Laundry Faucet Lever Handles 6" Tube Swivel Spout, Hose Thread 1/2-14 NPSF (Dryseal) Female Inlets 3-1/2" Centers Offset Legs For Wallmount	Rough Brass	6	\$96.50
Suffix	#	5	6-Inch Cast Spout with Hose End (SU-2929-01) Roug	gh Brass		\$9.00
Sullix	π	С	1/2-Copper Sweat Union (1875-C) (Not Available 0n (1		\$2.30
		0471-RC	Two Handle Laundry Faucet 4-Arm Handle 4-1/2" Swivel Spout, Hose Thread 1/2-14 NPSF (Dryseal) Female Inlets Replaceable Seats 6" Centers	Rough Chrome	6	\$150.50
Suffix	#	С	1/2-Copper Sweat Union (1875-C)			\$2.30
		LAU	NDRY FAUCET	S		

LAUNDRY FAUCETS

	Model#	Description	Finish	Case	Price
	0455	Wash Machine Filler Canopy Handles 1/2-14 NPSF (Dryseal) Female Inlets Replaceable Seats 8" Centers	Polished Chrome	8	\$116.50
Suffix #	С	1/2-Copper Sweat Union (1875-C)			\$2.30

LAUNDRY FAUCETS

SERVICE SINK FAUCETS

			Model#	Description	Finish	Case	Price
		Ŀ.	0050-URC	Two Handle Wallmount Service Sink Faucet Canopy Handles 2-1/2" Rigid Spout With Pail Hook, Hose Thread 1/2-14 NPS Female Thread Replaceable Seats 2-Hole 7-7/8" to 8-1/8" Installation Vacuum Breaker	Rough Chrome	6	\$153.50
			0050-URC-QI	Two Handle Wallmount Service Sink Faucet Canopy Handles With Color Coded Indexes	Rough Chrome	6	\$176.00
T.C.	150	Ŀ	80050-U-I*	2-1/2 ["] Rigid Spout With Pail Hook, Hose Thread 1/2-14 NPS Female Thread Quarter-Turn Stems Replaceable Seats, Built-in Stops 2-Hole 7-7/8" to 8-1/8" Installation Vacuum Breaker	Polished Chrome	6	\$233.10
		<u>C</u>		*Ceramic Disc Cartridges		_	
Bre		Ŀ	0051-URC	Two Handle Wallmount Service Sink Faucet Canopy Handles 2-1/2" Rigid Spout With Pail Hook, Hose Thread 1/2-14 NPS Female Thread Replaceable Seats 2-Hole 7-7/8" to 8-1/8" Installation	Rough Chrome	6	\$126.50
		01	0054-U-QI	Two Handle Wallmount Service Sink Faucet	Polished Chrome	6	\$235.00
			0054-URC-QI	Canopy Handles	Rough Chrome		\$182.00
			80054-U-I*	5-3/4" Rigid Spout With Pail Hook And Top Brace to Wall With Flange, Hose Thread	Polished Chrome	6	\$245.50
	* *			1/2-14 NPS Female Thread Quarter-Turn Stems Replaceable Seats, Built-in Stops 2-Hole 7-7/8" to 8-1/8" Installation Vacuum Breaker *Ceramic Disc Cartridges			φ2+0.00
			0054-U-Q	Two Handle Wallmount Service Sink Faucet	Polished Chrome	6	\$190.00
	- Jan	Ŀ.	0054-URC-Q	Canopy Handles 5-3/4" Rigid Spout With Pail Hook And Top Brace to Wall With Flange, Hose Thread 1/2-14 NPS Female Thread Quarter-Turn Stems Replaceable Seats 2-Hole 7-7/8" to 8-1/8" Installation Vacuum Breaker	Rough Chrome	6	\$169.00
-			ELS	4-Inch Wrist Handles (G-4147-C,H) Color-coded Inde	xes		\$25.80
			EL	6-Inch Elbow Handles (G-4149-C,H) Color-coded Inde	exes		\$31.00
	Suffix	#	S	1/2-14 NPS Female Inlet Flanges (SU-2806) (Adjustable 6-1/2 to 9-1/2-Inch Centers)			\$15.50
	GuillA	π	Т	1/2-14 NPT Male Inlet Shank Flanges (SU-2846) (Adjustable 7-7/8 to 8-1/8-Inch Centers)			\$10.50
			YRC	1/2-14 NPS Female Inlet Flanges with Integral Stops (Adjustable 3 to 13-Inch Centers)	(SU-2841-ARC)		\$46.00

SERVICE SINK FAUCETS

SERVICE SINK FAUCETS

	Model#	Description	Finish	Case	Price
je to the second	0054-UEL-QI	Two Handle Wallmount Service Sink Faucet 6" Elbow Handles with Color-Coded Indexes 5-3/4" Rigid Spout With Pail Hook And Top Brace to Wall With Flange, Hose Thread 1/2-14 NPS Female Thread Quarter-Turn Stems Replaceable Seats, Built-in Stops 2-Hole 7-7/8" to 8-1/8" Installation Vacuum Breaker	Polished Chrome	6	\$266.00
E.	0054-UELS-QI	Two Handle Wallmount Service Sink Faucet 4" Wrist Blade Handles with Color-Coded Indexes 5-3/4" Rigid Spout With Pail Hook And Top Brace to Wall With Flange, Hose Thread 1/2-14 NPS Female Thread Quarter-Turn Stems Replaceable Seats, Built-in Stops 2-Hole 7-7/8" to 8-1/8" Installation Vacuum Breaker	Polished Chrome	6	\$260.80
	S	1/2-14 NPS Female Inlet Flanges (SU-2806) (Adjustable 6-1/2 to 9-1/2-Inch Centers)			\$15.50
Suffix #	Т	1/2-14 NPT Male Inlet Shank Flanges (SU-2846) (Adjustable 7-7/8 to 8-1/8-Inch Centers)			\$10.50
	Model#	Description	Finish	Case	Price
	CS-65002	Hose Bracket Stainless Steel Construction Spring Loaded Grip 30" Heavy Duty Rubber Hose With 3/4" Hose Thread Connection Mounting Hardware Included	Polished Chrome	6	\$44.60
	CS-65001	Stainless Steel Mop Hanger Stainless Steel Construction Spring Loaded Grips Mounting Hardware Included	Stainless Steel	6	\$60.50
	CS-42002	Easy Install Adapter for Chicago Faucet to Central Bra	ass		\$35.20
Easy Install Adapter for Models: 0047, 0048, 0050, 0051, 0054.	CS-42003	Easy Install Adapter for T & S Faucet to Central Brass	3		\$31.80
	CS-42004	Easy Install Adapter for Fisher Faucet to Central Bras	S		\$39.80

SERVICE SINK FAUCETS

BUBBLER HEADS / DRINKING FAUCETS 13

	Model#	Description	Finish	Case	Price
	0364-L	Drinking Faucet Self-Close Lever Handle 1/2-14 NPS Male Thread Replaceable Seat	Polished Chrome	6	\$163.40
	0365-L	Drinking Faucet Self-Close Lever Handle 3/8-18 NPS Female Thread Replaceable Seat	Polished Chrome	6	\$158.50
	0366-L	Drinking Faucet-Wallmount Self-Close Lever Handle 3/8-18 NPS Female Thread Replaceable Seat	Polished Chrome	6	\$156.00
Suffix #	V	Vandal-Resistant Cap (Available on 0364-L, 0365-L, and 0366-L)			\$3.30

Applicable products meet California AB1953 / Vermont S152 legislation



BUBBLER HEADS / DRINKING FAUCETS 13

	Model#	Description	Finish	Case	Price
	0360	Drinking Faucet Cast Brass Bubbler Head 1/2-14 NPS Male Thread Replaceable Cartridge (K-361) Flange	Polished Chrome	6	\$89.30
	0361	Drinking Faucet Cast Brass Bubbler Head 3/8-18 NPS Female Thread Replaceable Cartridge (K-361) Flange	Polished Chrome	36	\$77.80
CO.	0362	Drinking Faucet Cast Brass Bubbler Head 3/8-18 NPS Female Thread Replaceable Cartridge (K-361)	Polished Chrome	36	\$74.40

Applicable products meet California AB1953 / Vermont S152 legislation



Visit us on the web: www.centralbrass.com

BUBBLER HEADS / DRINKING FAUCETS 13

	Model#	Description	Finish	Case	Price
	0366-HX8WB	Drinking Fountain-Wallmount Self-Close Lever Handle Brass Round Bowl, Brushed Finish 3/8-18 NPS Female Thread W/Wall Bracket Replaceable Seat	Polished Chrome	6	\$285.50
T T	0366-HX8WBD	0366-HX8WB with Drain Adapter 3/8" to 1-1/4"	Polished Chrome	6	\$307.00
	0366-HX8	Drinking Fountain-Wallmount Self-Close Lever Handle Brass Round Bowl, Brushed Finish 3/8-18 NPS Female Thread Replaceable Seat	Polished Chrome	6	\$248.80
	0366-HX8D	0366-HX8 with Drain Adapter 3/8" to 1-1/4"	Polished Chrome	6	\$267.40
Suffix #	V	Vandal-Resistant Cap			\$3.30
	0376	Drinking Faucet-Head 3/8-18 NPS Female Thread Less Stream Control	Polished Chrome	12	\$37.00
e),	0377	Drinking Faucet-Head 3/8-18 NPS Female Thread With Stream Control	Polished Chrome	12	\$61.80
OK OF	0425	Gravity Faucet Push Button 3/8-18 NPS Male Thread	Polished Chrome	40	\$28.60
O'V	0426	Gravity Faucet Push Button 3/8-18 NPS Female Thread	Polished Chrome	40	\$21.90

Applicable products meet California AB1953 / Vermont S152 legislation

FAUCETS



B U B B L E R / D R I N K I N G

SINGLE HOLE WALLMOUNTS

Model#	Description	Finish	Case	Price
0005-H1/2P	Single Handle Wallmount Faucet 4-Arm Handle Hose Thread 1/2-14 NPS Female Thread Replaceable Seat 1-Hole Wallmount Adjustable Flange	Polished Chrome	6	\$60.50
0006-H1/2C	Single Handle Wallmount Faucet	Rough Chrome	6	\$44.00
0006-H1/2H	Lever Hardle Hose Thread 1/2-14 NPS Male Thread Replaceable Seat 1-Hole Wallmount Adjustable Flange	Rough Chrome	6	\$44.00
0007-1/2	Single Handle Wallmount Faucet 4-Arm Handle Plain End 1/2-14 NPS Female Thread Replaceable Seat 1-Hole Wallmount Solid Flange	Polished Chrome	6	\$52.50
0007-H1/2	Single Handle Wallmount Faucet 4-Arm Handle Hose Thread 1/2-14 NPS Female Thread Replaceable Seat 1-Hole Wallmount Solid Flange	Polished Chrome	6	\$55.00
0009-H1/2C	Single Handle Wallmount Faucet	Rough Chrome	6	\$37.50
0009-H1/2H	Lever Handle Hose Thread 1/2-14 NPS Female Thread Replaceable Seat 1-Hole Wallmount Solid Flange	Rough Chrome	6	\$37.50

SINGLE HOLE WALLMOUNTS

SELF-CLOSING WALLMOUNTS / STOPS 15

	Model#	Description	Finish	Case	Price
	0033-1/2CV-0	2 Self-Close Wallmount Faucet 4-Arm Vandal Proof Handle	Polished Chrome	6	\$110.00
	0033-1/2PV-0	² Plain End	Polished Chrome	6	\$110.00
	0033-1/2HV-0	1-Hole Wallmount Solid Flange Self-Close Wallmount Faucet	Polished Chrome	6	\$110.00
	0033-H1/2C	Self-Close Wallmount Faucet 4-Arm Handle	Rough Chrome	6	\$85.20
	0033-H1/2P	Hose Thread	Rough Chrome	6	\$85.20
	0033-H1/2H	1/2-14 NPS Female Thread Replaceable Seat 1-Hole Wallmount Solid Flange	Rough Chrome	6	\$85.20
	0031-H1/2C	Self-Close Wallmount Faucet 4-Arm Handle	Rough Chrome	6	\$80.20
	0031-H1/2P	Hose Thread	Rough Chrome	6	\$80.20
i i i i i i i i i i i i i i i i i i i	0031-H1/2H	Replaceable Seat 1-Hole Wallmount	Rough Chrome	6	\$80.20

SELF-CLOSING WALLMOUNTS

SELF-CLOSING WALLMOUNTS / STOPS 15

	Model#	Description	Finish	Case	Price
				Cuse	
	0331-3/8	Self-Close Straight Stop 4-Arm Handle 3/8-18 NPS Female Thread Replaceable Seat	Polished Chrome	6	\$68.00
a ka	0331-1/2	Self-Close Straight Stop 4-Arm Handle 1/2-14 NPS Female Thread Replaceable Seat	Polished Chrome	6	\$69.40
	0331-L3/8	Self-Close Straight Stop Lever Handle 3/8-18 NPS Female Thread Replaceable Seat	Polished Chrome	6	\$70.00
Net A	0331-L1/2	Self-Close Straight Stop Lever Handle 1/2-14 NPS Female Thread Replaceable Seat	Polished Chrome	6	\$71.00
	0333-3/8	Self-Close Angle Stop 4-Arm Handle 3/8-18 NPS Female Thread Replaceable Seat	Polished Chrome	6	\$70.90
	0333-1/2	Self-Close Angle Stop 4-Arm Handle 1/2-14 NPS Female Thread Replaceable Seat	Polished Chrome	6	\$71.90
	0333-L3/8	Self-Close Angle Stop Lever Handle 3/8-18 NPS Female Thread Replaceable Seat	Polished Chrome	6	\$72.90
	0333-L1/2	Self-Close Angle Stop Lever Handle 1/2-14 NPS Female Thread Replaceable Seat	Polished Chrome	6	\$73.50
Suffix #	V	Vandal-Resistant Cap	•		\$3.30
	0336-N2-3/8	Slow-Close Straight Stop Push Handle 3/8-18 NPS Female Thread (External Cycle Adjustment on Handle) Note: New ADA Compliant Cartridge and Handle Kit (CS-49016C,H,P) Fits Old Slow Close Faucets.	Polished Chrome	6	\$77.50
et.	0336-N2-1/2	Slow-Close Straight Stop Push Handle 1/2-14 NPS Female Thread (External Cycle Adjustment on Handle) Note: New ADA Compliant Cartridge and Handle Kit (CS-49016C,H,P) Fits Old Slow Close Faucets.	Polished Chrome	6	\$79.50

SELF CLOSING STOPS

SPECIALTY VALVES

Model#	Description	Finish	Case	Price
0555	Alliance Anti-Sweat Temperator Valve for Water	Rough Brass	36	\$44.50
0555-RC	Closet Tanks Cast Brass Body 3/8-18 NPT Male Taper Thread Check Valves	Rough Chrome	36	\$46.50
0555-D	Alliance Anti-Sweat Temperator Valve for Water Closet Tanks Cast Brass Body 3/8-18 NPT Male Taper Thread Check Valves With Drains	Rough Brass	36	\$47.50
0607-C1/2	Tile Stop Valve	Polished Chrome	6	\$41.00
0607-C3/4*	3-Point Handle 1/2" Direct Sweat Inlet/Outlet *3/4-Inch Direct Sweat Inlets	Polished Chrome	6	\$42.00

S P E C I A L T Y V A L V E S

LAWN FAUCETS

	Model#	Description	Finish	Case	Price
	0575-1/2	Lawn Faucet Wheel Handle	Rough Brass	6	\$38.00
	0575-1/2CP	Cast Brass Body, Hose Thread	Polished Chrome	6	\$64.00
	0575-1/2RC	 1/2-14 NPS Female Thread Flange 	Rough Chrome	6	\$41.00
	0575-3/4	Lawn Faucet Wheel Handle	Rough Brass	6	\$38.00
2657	0575-3/4CP	Cast Brass Body, Hose Thread	Polished Chrome	6	\$64.00
	0575-3/4RC	- 3/4-14 NPS Female Thread Flange	Rough Chrome	\$41.00	
	0576-1/2	Lawn Faucet Loose Key Handle	Rough Brass	6	\$38.00
	0576-1/2CP	Cast Brass Body, Hose Thread 1/2-14 NPS Female Thread	Polished Chrome	6	\$64.00
	0576-1/2RC	Lockshield Type Flange	Rough Chrome	6	\$41.00
	0576-3/4	Lawn Faucet	Rough Brass	6	\$38.00
Ŭ	0576-3/4CP	Loose Key Handle Cast Brass Body, Hose Thread A(4.44) DO Escuela Thread	Polished Chrome	6	\$64.00
	0576-3/4RC	 3/4-14 NPS Female Thread Lockshield Type Flange 	Rough Chrome	6	\$41.00

LAWN FAUCETS

SHAMPOO FAUCETS

	Model#	Description	Finish	Case	Price
Ê	1130	Single Handle Shampoo Faucet Lever Handle Ceramic Disc Cartridge W/Temperature Limit Stop Back-flow Preventers Included 2-Hole 4" to 18" Installation Pull-out Dual Pattern Sprayhead W/60" Heavy Duty Rubber Hose Pull-out Dual Pattern Sprayhead 2.0 GPM Flow Rate	Polished Chrome	6	\$114.60
Ŀ,	1131-B 1132-B*	Two Handle Shampoo Faucet Canopy Handles 35 Degree Bottom Outlet Supply Tube 1/2-14 NPS Male Inlets x 1-7/8" Long Replaceable Seats 3-Hole 4" Installation *3-3/8-Inch Centers	Polished Chrome Polished Chrome	6	\$78.50 \$88.50
	CS-45002	Pull Out Spray Head and Hose Kit for 1130 Pull-out Dual Pattern Sprayhead W/60" Heavy Duty Rubber Hose	Polished Chrome	1	\$40.50
	CS-45003	Hose Guide and Mounting Kit for 1130	Polished Chrome	1	\$15.50

SHAMPOO FAUCETS

SENSOR FAUCETS

		Model#	Description	Finish	Case	Price
	0.5 GPM Flow Aerator *Less Temperature Control Mixing Valve AC-Power Adapter (CS-63003) Sold Separately			Polished Chrome	6	\$680.00
			 4-3/8" Reach, 3-5/8" From Deck to Aerator Temperature Control Mixing Valve Long Battery Life With Low Battery Indicator 3/8" compression SS Flex Hoses, Vandal Resistant 0.5 GPM Flow Aerator *Less Temperature Control Mixing Valve 	Polished Chrome	6	\$590.00
		2093	Single Hole Deck Mount Electronic Sensor Faucet	Polished Chrome	6	\$640.00
	÷	2093-LM*	 AC/DC Control Module 4-3/16" Reach, 3" From Deck to Aerator Temperature Control Mixing Valve Long Battery Life With Low Battery Indicator 3/8" compression SS Flex Hoses, Vandal Resistant 0.5 GPM Flow Aerator *Less Temperature Control Mixing Valve AC-Power Adapter (CS-63003) Sold Separately 	Polished Chrome	6	\$550.00
		2094	Single Hole Deck Mount Electronic Sensor Faucet AC/DC Control Module	Polished Chrome	6	\$645.00
	ĿJ.	2094-LM*	4-3/4" Reach, 2-13/16" From Deck to Aerator Temperature Control Mixing Valve Long Battery Life With Low Battery Indicator 3/8" compression SS Flex Hoses, Vandal Resistant 0.5 GPM Flow Aerator *Less Temperature Control Mixing Valve AC-Power Adapter (CS-63003) Sold Separately	Polished Chrome	6	\$555.00
		2095	Three Hole Deck Mount Electronic Sensor Faucet	Polished Chrome	6	\$655.00
H	Ŀ	2095-LM*	 AC/DC Control Module 4-11/16" Reach, 3" From Deck to Aerator Temperature Control Mixing Valve 3-Hole 4" Installation Long Battery Life With Low Battery Indicator 3/8" compression SS Flex Hoses, Vandal Resistant 0.5 GPM Flow Aerator *Less Temperature Control Mixing Valve AC-Power Adapter (CS-63003) Sold Separately 	Polished Chrome	6	\$565.00
		2096	Single Hole Gooseneck Deck Mount Electronic Sen-	Polished Chrome	6	\$615.00
	Ġ.	2096-LM* 2096-LM* AC/DC Control Module 5-11/16" Reach, 6-3/4" From Deck to Aerator, Rigid Gooseneck Spout Temperature Control Mixing Valve Long Battery Life With Low Battery Indicator 3/8" compression SS Flex Hoses, Vandal Resistant 0.5 GPM Flow Aerator *Less Temperature Control Mixing Valve AC-Power Adapter (CS-63003) Sold Separately		Polished Chrome	6	\$525.00

Applicable products meet California AB1953 / Vermont S152 legislation

SENSOR FAUCETS

Visit us on the web: www.centralbrass.com

SENSOR FAUCETS

	Model#	Description	Finish	Case	Price
	2097	Single Hole Gooseneck Wall Mount Electronic Sen- sor Faucet	Polished Chrome	6	\$615.00
E.	2097-LM*	AC/DC Control Module 6-1/2" Reach, Rigid Gooseneck Spout Temperature Control Mixing Valve Long Battery Life With Low Battery Indicator 3/8" compression SS Flex Hoses, Vandal Resistant 0.5 GPM Flow Aerator *Less Temperature Control Mixing Valve AC-Power Adapter (CS-63003) Sold Separately	Polished Chrome	6	\$525.00
Accessories	CS-63001	4" Cover Plate with Mounting Hardware (For 2093 & 2	094)	1	\$53.50
	CS-63002	Hydro Generator With 1/2" Female inlet and Outlet thr Accessory For all Sensor Faucets Includes 1/2" Male Swivel Coupling for Inlet 70" Power Cord With Male plug to Connect to Control		1	\$139.50
		Thermostatic Mixing Valve (Complies With ASSE 1016 1/2" Female Inlets and Outlet Inlet Check Valves Adjustment Cap with Locking feature Cast Brass Body Installs Between the stop valves and faucet Single Use or Multiple faucet Installations	5 & 1070)	1	\$196.50
	CS-63003	AC Power Adapter		1	\$36.00
	CS-49006	Vandal Resistant 55/64" -27 Thread Female 1.0 GPM	Aerator	1	\$7.00
	CS-49008	Vandal Resistant 55/64" -27 Thread Female 1.5 GPM	Aerator	1	\$6.50

Applicable products meet California AB1953 / Vermont S152 legislation

SENSOR FAUCETS

Visit us on the web: www.centralbrass.com

ACCESSORIES

	Model#	Description	Finish	Case	Price
I	0342-3/8	Stand Pipe 3/8-18 NPT Male Thread Nut & Flange	Polished Chrome	6	\$19.50
	0342-1/2	Stand Pipe 1/2-14 NPT Male Thread Nut & Flange	Polished Chrome	6	\$20.00
	0342-1/2VB	Stand Pipe 1/2-14 NPT Male Thread Nut & Flange Vacuum Breaker Note: For use with 0331-1/2, 0333-1/2, and 0336-1/2	Polished Chrome	6	\$65.60
	1109	Brass Pop-Up Drain Assembly With Guide With Over-Flow Drain Upper & Lower Pull Rods	Polished Chrome	10	\$40.00
	1109-LG	Brass Pop-Up Drain Assembly Less Guide With Over-Flow Drain Upper & Lower Pull Rods	Polished Chrome	10	\$37.50
-	1109-BP	Brass Pop-Up Drain Assembly With Guide Without Over-Flow Drain Upper & Lower Pull Rods	Polished Chrome	10	\$50.00
	1109-BPLG	Brass Pop-Up Drain Assembly Less Guide Without Over-Flow Drain Upper & Lower Pull Rods	Polished Chrome	10	\$46.00
	3105	Vandal-Resistant Grid Drain With Over-Flow Drain 17-Gauge Tailpiece	Polished Chrome	10	\$22.00
	3105-BP	Vandal-Resistant Grid Drain Without Over-Flow Drain 17-Gauge Tailpiece	Polished Chrome	10	\$23.00

ACCESSORIES

ACCESSORIES

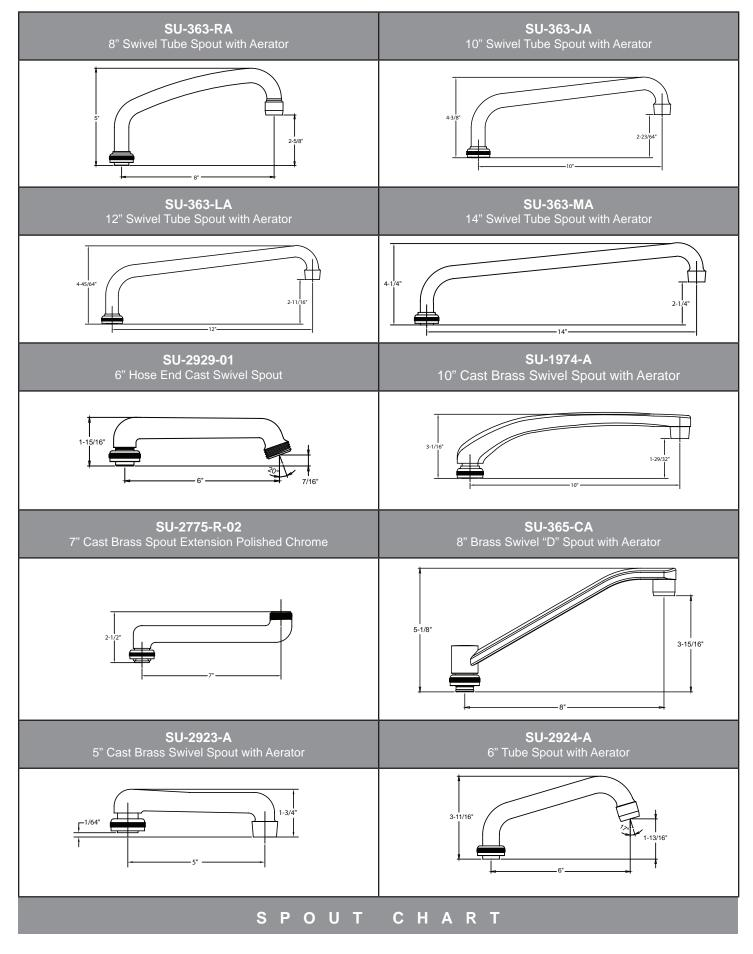
	Model#	Description	Finish	Case	Price
	3106	Vandal-Resistant Grid Drain Offset for Wheelchair Access 17-Gauge Tailpiece	Polished Chrome	10	\$44.00
	G-1748-88W	Swivel Spout Adapter Allows for Topmount Faucets to be Mounted on Splash Back	Polished Chrome	10	\$14.60
	SU-2775-R-02	Double-Joint Swing Spout 7" C to C Heavy Cast Brass Construction Ideal for Three Compartment Sinks	Polished Chrome	10	\$42.00
	0112-AL	Overflow Socket Drain 1-11 1/2 NPS Shank X 1-7/8" Long	Polished Chrome	36	\$19.00
	K-512-02*	Villager Lever Handle Kit (Sold in Pairs)	Polished Chrome	1	\$23.85
ĿĿ,	K-512-15*		White	1	\$23.00

*Will be obsolete when present stock is depleted

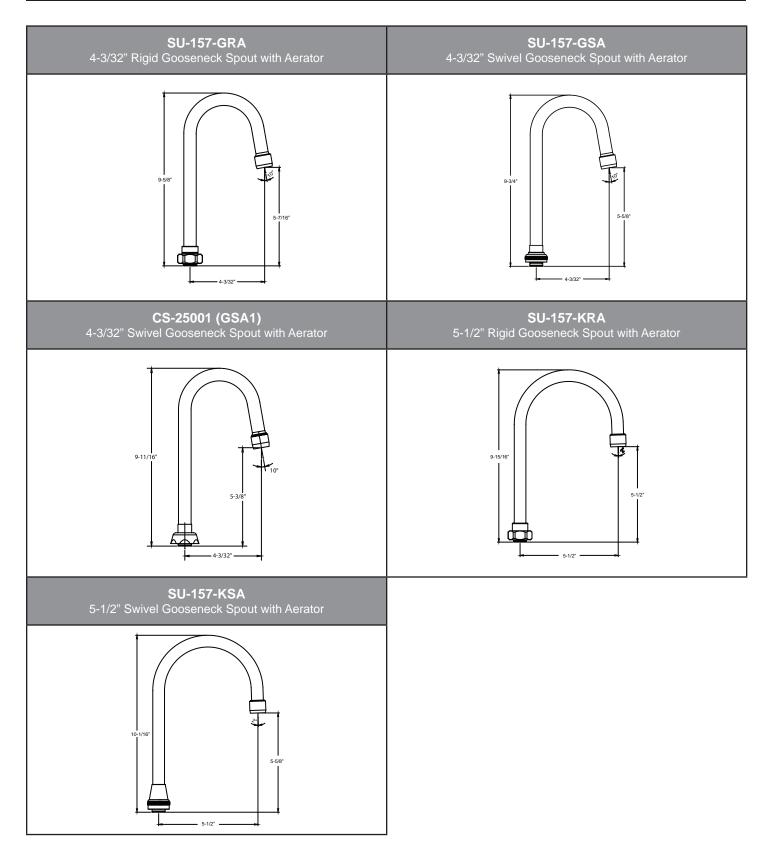
ACCESSORIES

2016 CENTRAL BRASS PRODUCT CHARTS

SPOUT CHART

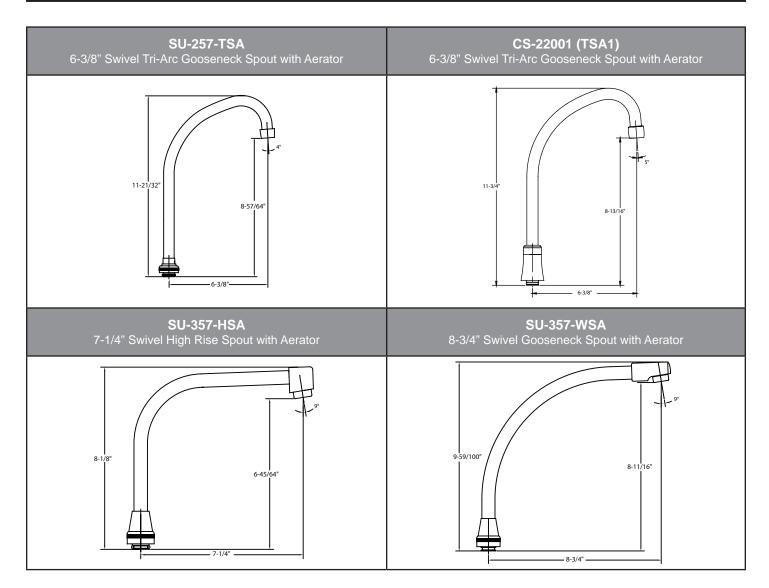


SPOUT CHART



SPOUT CHART

SPOUT CHART



SPOUT CHART

KITCHEN / LAVATORY HAN	DLE CONFIGURATION OPTIC	DNS	
K-512-02 K-512-15	G-518-C G-518-H	G-523-C G-523-H	G-4147-C G-4147-H
G-4149-C G-4149-H	G-398-C G-398-H	CS-19003C CS-19003H	CS-19004C CS-19004H
CS-19001C CS-19001H	CS-19002C CS-19002H		
SELF CLOSE / METERING H	ANDLE CONFIGURATION O	PTIONS	
G-7116-V*	PF-7114-P*	G-6928-V*	PF-7114-PS*
*Cap Sold Separately			
	HANDLE	CHART	

SELF CLOSE / METERING H	ANDLE CONFIGURATION C	PTIONS - CON'T	
G-6928-P*			
SINGLE BASIN HANDLE CO	DNFIGURATION OPTIONS		
G-520-W	G-1043	CS-13001C CS-13001P CS-13001H	
TUB & SHOWER HANDLE C	CONFIGURATION OPTIONS		
G-521-BWC G-521-BWD G-521-BWH	CS-14002C CS-14002P CS-14002H	CS-19002C CS-19002H	G-508-C G-508-H G-508-D

Escutcheons Sold Separately

HANDLE CHART

Part#	Description	QTY Per Pack	Price	Part#	Description	QTY Per Pack	Price
Re	placement For Compression Units O	nly		CS-34001V	Diverter Stem Assembly W/Replaceable	1	\$21.50
K-453-C	Stem Assembly W/Replaceable Seat For Topmounts, Centersets, Wall Mounts, Utility Shower,Bar and Laundry	1	\$11.00	Repla	Seat For Three Handle Tub/Shower Valve (C3 & L3 Suffix)	nits Onlv	
	Faucets-Cold			G-454-EL	Quick Pression 1/4 Turn Stem Assembly	1	\$10.00
K-453-H	Stem Assembly W/Replaceable Seat For Topmounts, Centersets, Wall Mounts, Utility Shower,Bar and Laundry Faucets-Hot	1	\$11.00		For Topmounts, Centersets, Wall Mounts, Utility Shower, Bar and Laundry Faucets- Cold		
G-453-EL	Stem Assembly For Topmounts, Centersets, Wall Mounts, Utility Shower, Bar and Laundry Faucets-Cold	1	\$9.50	G-454-ER	Quick Pression 1/4 Turn Stem Assembly For Topmounts, Centersets, Wall Mounts, Utility Shower, Bar and Laundry Faucets- Hot	1	\$10.00
G-453-ER	Stem Assembly For Topmounts,	1	\$9.50	Repl	acement For Metering (Slow-Close) Un	its Only	
	Centersets, Wall Mounts, Utility Shower, Bar and Laundry Faucets-Hot			CS-49016C	Metering (Slow-Close) Cartridge W/Cold Handle For Old Or New Metering (Slow-	1	\$37.00
G-458-KL	Stem Assembly For Shelf/Slant Back Faucets-Cold	1	\$17.20		Close) Faucets		
G-458-KR	Stem Assembly For Shelf/Slant Back Faucets-Hot	1	\$17.20	CS-49016H	Metering (Slow-Close) Cartridge W/Hot Handle For Old Or New Metering (Slow-Close) Faucets	1	\$37.00
SU-1548-605	Stem Assembly For Tile Stop Valve (0607)	1	\$21.50	CS-49016P	Metering (Slow-Close) Cartridge W/Plain Handle For Old Or New Metering	1	\$37.00
SU-1839-P	Stem Assembly For Lawn Faucet (0575, 0576)	1	\$21.50	CS-49017C	(Slow-Close) Faucets Metering (Slow-Close) Cartridge W/Cold	1	\$36.50
SU-1839-PRC	Stem Assembly For Lawn Faucet Rough Chrome (0575CP/RC, 0576CP/RC)	1	\$23.10		Handle For Old Or New Widespread Metering (Slow-Close) Faucets		400.00
SU-1855-47RPRC	Stem Assembly For Single Hole Wall- mount Faucets (0005,0006,0007,0009)	1	\$13.00	CS-49017H	Metering (Slow-Close) Cartridge W/Hot Handle For Old Or New Widespread Metering (Slow-Close) Faucets	1	\$36.50
XSU-1858-A	Stem Assembly For Single Basin Faucet (0239)-2/pk	2	\$22.50	CS-39004	Metering (Slow-Close) Faceta Metering (Slow-Close) Faceta For New Metering (Slow-Close) Faceta (N2 &	1	\$33.00
K-2-CT	Stem Assembly W/Replaceable Seat For Washer Machine Filler & Single By-Pass & Shower Corner Valve	1	\$32.00		N1 Suffix) Replacement For Self-Close Units On		
K-2-DT	Diverter Stem Assembly W/Replaceable Seat For Old Style Three Handle Tub/ Shower Valve	1	\$57.10	CS-39002 CS-39003	Self-Closing Stem Assembly For Drinking, Wallmounts/Stops Faucets Self-Closing Stem Assembly For	1	\$49.50 \$66.50
K-3-CT	Stem Assembly W/Replaceable Seat For Two & Three Handle Tub/Shower Valve	1	\$20.50		Lavatory (1167), Wallmounts/Stops (0031, 0033) Faucets		
K-3-DT	Diverter Stem Assembly W/Replaceable	1	\$21.00		Replacement For 0360,0361,0362		
	Seat For Three Handle Tub/Shower Valve			K-361	Stem Assembly For Drinking Faucets (0360,0361,0362)	1	\$40.60
	Replacement For Ceramic Units Only	1				-	
K-352-C	Ceramic Stem Assembly For Topmounts, Centersets, Wall Mounts, Utility Shower, Bar and Laundry Faucets-Cold	1	\$30.50				
K-352-H	Ceramic Stem Assembly For Topmounts, Centersets, Wall Mounts, Utility Shower, Bar and Laundry Faucets-Hot	1	\$30.50				
CS-39001	Ceramic Disc Cartridge For Single Handle Shampoo Faucet (1130)	1	\$9.50				
K-351-C	Ceramic Stem Assembly For Two & Three Handle Tub/Shower Valve-Cold	1	\$39.50				
K-351-H	Ceramic Stem Assembly For Two & Three Handle Tub/Shower Valve-Hot	1	\$39.50				
CS-34001C	Ceramic Stem Assembly For Two & Three Handle Tub/Shower Valve-Cold (C3 & L3 Suffix)	1	\$27.00				
CS-34001H	Ceramic Stem Assembly For Two & Three Handle Tub/Shower Valve-Hot (C3 & L3 Suffix)	1	\$27.00		*Will be obsolete when pres	ent stock is	depleted

*Will be obsolete when present stock is depleted Note: Order by Number of Packs Required, Not by Individual Pieces

Part#	Description	QTY Per Pack	Price	Part#	Description	QTY Per Pack	Price
Х3	Brass Washer-6/pk	6	\$4.00	G-83-ACZ*	Faceplate For Lift & Turn or Chain With	1	\$10.00
X4	Brass Packing Washer -6/pk	6	\$4.00	G-83-AZ	Stopper Bath Drains Faceplate For Trip Lever or Pop-Up Bath	1	\$22.00
X4-L	Brass Packing Washer-6/pk	6	\$2.00	G-63-AZ	Drains	'	φ22.00
X4-MA	Nylon Washer-6/pk	6	\$2.00	SU-83-AZ	Trip Lever Face Plate	1	\$15.80
X4-N	Celcon Washer for Diverter Stem-6/pk	6	\$1.50	SU-85-APF	Rocker Arm Assembly with Flat Platform	1	\$12.00
X14-R*	Rubber Washer-6/pk	6	\$0.50	SU-85-FA	End 8-3/4" Linkage with Spring for 1676	1	\$15.00
G-21	Rod & Knob with Cotter Pins	1	\$9.50	30-65-FA	Series	'	\$15.00
X22	Brass Washer-6/pk	6	\$2.00	85-FW	Steel Wrench	1	\$1.00
X28-A	Brass Washer for Widespread Spout with Hole for Pop-Up Pull Rod-6/pk	6	\$2.25	85-K SU-85-K	Drain Spring (8-1/16") 13-3/4" Linkage with Spring for 1675	1	\$6.00 \$13.00
G-29-A	Flush Valve Group	1	\$15.10	30-65-K	Series	'	\$13.00
G-30	2 I.P. Union Nuts & Sleeve	1	\$13.50	SU-85-KM	6-1/2" Linkage with Spring for 1674	1	\$14.00
G-30-C	2 Copper Union Nuts & 2 Sleeves	1	\$13.50		Series		<u> </u>
30-L*	Aerator (Male)	1	\$3.00	X85-U	2-11/16" Brass Eyebolt for Bath Drain Linkage & Plumber Groups-2/pk	2	\$2.00
30-M	Aerator (Female)	1	\$2.50	SU-85-U	Clevis Assembly	1	\$5.50
30-MV*	Aerator - Vandal Resistant (Female)	1	\$5.50	G-94-F	Knob & Screw for Lift & Turn Bath Drains	1	\$2.50
30-P	Aerator (Male)	1	\$2.00	G-95-A	Coupling Nuts & Washer (1 Set) (Thinner	1	\$3.00
X33-A	Brass Washer-6/pk	6	\$2.00	G-97	Crowfoot Washer)	1	\$3.00
X42	Klingersil Gasket-6/pk	6	\$3.50		Locknut Group-2/pk	6	
X52	Steel Washer-10/pk	10	\$4.00	X103-HS	Set Screw 3/16" Long 10-32-6/pk	-	\$2.00
X53-AS	Zinc Die Cast Locknut-6/pk	6	\$7.00	X103-HSSS	Set Screw 1/18" Long-6/pk	6	\$2.00
X53-AZ	Zinc Locknut for Shelf/Slant Back Lavatory Faucet-6/pk	6	\$6.90	X103-PLCP X104	Flat Head Knob Screw Phillips-6/pk Round Head Seat Washer Screw-25/pk	6 25	\$3.00 \$3.00
X53-BS	Zinc Die Cast Locknut for Concealed Ledge Kitchen Faucet-6/pk	6	\$8.00	X105	Round Head Seat Washer Screw Slotted-25/pk	25	\$3.00
X53-CZ	Zinc Die Cast Locknut-6/pk	6	\$7.50	XPF-105-CP	Round Head Brass Screw-6/pk	6	\$2.00
X54	Thinner Crowfoot Steel Washer-10/pk	10	\$3.00	X105-H	Round Head Screw Slotted-6/pk	6	\$3.00
XPF-59	Brass Seat RC-10/pk	10	\$13.00	105-U	Screw, Slotted	1	\$2.50
61-LC	Linkage (5-3/8")	1	\$3.50	X107-F	Oval Head Handle Screw Phillips-25/pk	25	\$4.50
SU-61-LC	5-3/8" Linkage	1	\$8.00	X107-FB	Color Code Index Ring-Blue-5/pk	5	\$3.00
SU-61-LCPP	5-3/8" Linkage with Plunger for 1555	1	\$17.00	X107-FR	Color Code Index Ring-Red-5/pk	5	\$3.00
SU-61-LDP	6-3/16" Linkage with Plunger for 1655/1655X	1	\$32.00	Х107-Н	Oval Head Screw for 398/518 Handle Phillips-6/pk	6	\$3.00
SU-61-LEP	Linkage for 1655-X1817 Bath Drain	1	\$31.50	X113-A	Hex Head Screw for Leg Mounting	6	\$1.00
61-LU	Clevis	1	\$2.50	X113-P	Laundry Faucet-6/pk	6	\$1.00
XPF-67-AC	Celcon Samson Nut for Self-Closing Handles-10/pk	10	\$5.00	X126-S	Hex Head Pop-Up Bracket Screw-6/pk Truss Head Screw-6/pk	6	\$0.75
X68-HX	Brass Square Nut for Slow-Close & Self-Closing Handles-10/pk	10	\$8.00	X127-AP21/4	Face Plate Screw for Bath Drain Phillips-6/pk	6	\$6.50
X69-C	Celcon Sleeve for Slow-Close & Self-Closing Handles-10/pk	10	\$3.00	G-128-52	Screw	2	\$2.00
XPF-70-F*	Brass Gland for Self-Closing Stem	10	\$18.50	X149-RP	Slip Joint Washer-25/pk	25	\$3.50
X70-WA	Assembly-10/pk Brass Hole Button for Items Without	6	\$6.25	SU-157-DA	4-3/16" Rigid Gooseneck Spout W/ Aerator	1	\$45.20
	Pop-Up Drain-6/pk			SU-157-GRA	4-1/16" Rigid Gooseneck Spout With Aerator	1	\$37.50
X71	Brass Ball Retainer-2/pk	2	\$13.50	SU-157-GLA	3-15/16" Rigid Gooseneck Spout With	1	\$54.50
X82-J	Brass Packing Washer for Stem Assembly-6/pk	6	\$2.00		Aerator for Bar Faucet (For 0289)		

**Will be obsolete when present stock is depleted

Note: Order by Number of Packs Required, Not by Individual Pieces

Part#	Description	QTY Per Pack	Price	Part#	Description	QTY Per Pack	Price
SU-157-GSA	4-1/16" Swivel Gooseneck Spout With Aerator	1	\$37.00	X218-C	Oval Head Brass Strainer Plate Screw-10/pk	10	\$4.00
SU-157-G	3-15/16" Gooseneck Spout With	1	\$88.00	X218-F	Strainer Plate for 1665-X-2/pk	2	\$6.50
SU-157-HA	Streamformer for Leg Tub Faucet 4-11/16" Rigid Gooseneck Spout With	1	\$59.00	X222-D	Cotter Pin for Trip Lever Face Plater-6/pk	6	\$2.00
	Aerator			XSU-233-B	Chain & Ring for 0335-1/2 Self-Closing Shower Stop-2/pk	2	\$12.10
157-l	Riser, Galvanized Gooseneck	1	\$31.50	SU-257-JSA	6-3/8" Triple Radius Spout W/Aerator	1	\$131.70
SU-157-JA	4-15/16" Rigid Gooseneck Spout With Aerator	1	\$63.20	SU-257-TSA	Must Use W/PF-1012-J Escutcheon 6-3/8" Swivel Tri-Arc Gooseneck Spout	1	\$92.00
SU-157-KRA	5-9/16" Rigid Gooseneck Spout With Aerator	1	\$83.50		With Aerator		
SU-157-KSA	5-9/16" Swivel Gooseneck Spout With	1	\$84.00	PF-259-X	Brass Soap Dish	1	\$14.00
	Aerator			XPF-263-B	Brass Seat CP-4/pk	4	\$5.00
PF-161-D	Flange for Bubbler Head	1	\$8.10	X263-BC	Seat-10/pk	10	\$13.50
X165	Brass Seat for Wash Machine Filler & Single By-pass Shower Valve-10/pk	10	\$13.00	XPF-263-C	Brass Seat RC-2/pk	2	\$6.00
X165-6500	Brass Seat-2/pk	2	\$5.00	PF-263-D	Seat for Widespread Series	1	\$9.70
X166-FN	Snap Ring for Spout-6/pk	6	\$1.00	SU-266-P	Diverter Piston-Plastic	1	\$5.50
X166-Q	Snap Ring for CentraLift Bath Drain-6/pk	6	\$2.00	268-TVR	Set-Diverter Piston	1	\$3.00
XPF-166-U	Spout End Aerator Adapter-2/pk	2	\$7.00	X269-29/16	2-9/16" Brass Nipple-10/pk	10	\$29.50
X168-B	Hex Nut-4/pk	4	\$3.00	X279-D	Brass Washer-10/pk	10	\$2.50
X170-CW*	Rubber Cone Washer for Slow Close	10	\$4.00	Х279-Е	Brass Washer-10/pk	10	\$4.00
	Replacement Parts-10/pk			X279-L	Brass Washer-10/pk	10	\$1.75
XPF-170-D*	Seat Washer Holder for Slow-Close Stem Assembly-2/pk	2	\$3.50	X279-V	Spring-10/pk	10	\$3.00
XPF-170-E*	Brass Dashpot for Slow-Close Stem	2	\$12.50	G-284	Locknut & Washer Group	1	\$11.50
	Assembly-2/pk		¢12.00	312-10N	10" Hose Connector	1	\$15.50
X170-F*	Rubber Seat Washer for Slow Close Replacement Parts-10/pk	10	\$2.50	X353-CW* X353-S*	Rubber Packing-10/pk Celcon Sleeve for Slow-Close Stem	10 10	\$8.00 \$6.00
X170-H*	Brass Dashpot Washer for Slow Close Replacement Parts-10/pk	10	\$2.00		Assembly-10/pk		
X170-K*	Round Head Screw Slotted for Slow Close Replacement Parts-10/pk	10	\$1.00	SU-357-HSA	7-1/4" Swivel High Rise Spout With Aerator	1	\$115.00
X170-J*	Felt Washer for Slow Close Replacement Parts-10/pk	10	\$3.50	SU-357-JSA	6-3/8" Swivel Tri-Arc Gooseneck Spout With Aerator	1	\$136.70
170-L*	Spring	1	\$1.00	SU-357-WSA	8-3/4" Swivel Gooseneck Spout With Aerator	1	\$106.00
PF-177-G	Hose Push on Spout for Leg Tub Faucet	1	\$8.70	PF-358-Q	Cap Button for Bubbler Head	1	\$4.00
G-192-UB	Chain & Stopper Sub-Unit with Ring	1	\$8.30	PF-358-RS	Cap Nut for Bubbler Head	1	\$9.50
X193-B*	Brass Packing Washer for Compression Stem Assembly-6/pk	6	\$0.50	SU-358-SA	Jet Assembly for Bubbler Head	1	\$9.00
X193-LBN	Nylon Gasket for Shelf/Slant Back Stem	6	\$1.50	X358-U	Fiber Washer-10/pk	10	\$1.50
	Assembly-6/pk			X358-V SU-363-JA	Monel Screen-10/pk 10" Swivel Tube Spout With Aerator	10 1	\$4.50 \$36.90
X194	Cotter Pin For Shelf/Slant Back Faucets Rocker Arm Assembly-6/pk	6	\$1.00	SU-363-JA SU-363-JH	10" Swivel Tube Spout With Hose End	1	\$38.45
X195-C	Clip for Pop-Up Pull Rod-6/pk	6	\$2.00	SU-363-LA	12" Swivel Tube Spout With Aerator	1	\$40.30
X207-B	Brass Hex Nut for Bath Drain-6/pk	6	\$2.50	SU-363-LH	12" Swivel Tube Spout With Hose End	1	\$41.90
XG-215-A*	Drain Cap & Washer-10/pk	10	\$14.00	SU-363-MA	14" Swivel Tube Spout With Aerator	1	\$41.40
PF-218-A	Brass Strainer Body for 1555 1655 1685	1	\$12.00	SU-363-MH	14" Swivel Tube Spout With Hose End	1	\$42.90
G-218-A	Strainer Group for Item Nos. 1555 & 1655	1	\$14.00	SU-363-RA	7-7/8" Swivel Tube Spout With Aerator	1	\$28.70
X218-B	Strainer Plate for 1555/1655-10/pk	10	\$6.50	SU-363-RH	7-7/8" Swivel Tube Spout With Hose End	1	\$30.30

**Will be obsolete when present stock is depleted

Note: Order by Number of Packs Required, Not by Individual Pieces

Part#	Description	QTY Per Pack	Price	Part#	Description	QTY Per Pack	Price
SU-365-CA	8-3/16" Swivel D Style Spout With	1	\$51.50	PF-725-A	4" Gooseneck Spout for Leg Tub Faucet	1	\$50.00
SU-365-CH	Aerator 8-3/16" Swivel D Style Spout With Hose End	1	\$53.50	PF-725-GH	4-7/16" Spout Tube For Widespread Spout W/Hole	1	\$11.70
390	Flange	1	\$7.00	PF-731-A	4-1/4" Brass Shoe Tube for Bath Drains	1	\$9.50
G-392	Brass Cover Plate with Gasket for Item	1	\$18.50	PF-731-D	8-1/2" Top Ell Tube for Bath Drains	1	\$15.00
0-392	No. 0094		φ10.00	PF-731-G	3" Tailpiece for Bath Drain	1	\$9.50
PF-398-B8	Brass Bowl for Drinking Fountain	1	\$87.00	731-K	Tailpiece Bent 90' for 1645-S & 1675-S	1	\$23.50
G-398-C	Round Fluted Handle With Screw - Cold	1	\$8.00	PF-741-DO	Spout Adapter for Bar Faucet	1	\$8.00
G-398-H	Round Fluted Handle With Screw - Hot	1	\$8.40	PF-752-T	2-1/2" Gooseneck Spout for Glass Filler	1	\$36.00
X402-A	Fiber Washer for Stem-25/pk	25	\$2.00	SU-756-CB	Post with Pin for Bath Drain	1	\$5.00
X402-B	Nylon Washer for Self-Closing Stem Assembly-12/pk	12	\$4.00	G-756-E	Regulator Stem With Washer for Restaurant Glass Filler (For 0323)	1	\$2.50
X409-PT	Ball Lever Packing for Pop-Up-12/pack	12	\$4.00	X765-TA	Brass Hex Packing Nut for Stem	6	\$9.00
X420-N	Nylon Washer-12/pk	12	\$2.00	SU-767	Assembly-6/pk Supply Tube for Bar Faucet	1	\$15.20
X427-WS	Gasket for Widespread Spout with Hole	12	\$7.00	PF-768-D	Bubbler Cap for Drinking Fountain		\$8.00
X433-AN	for Pop-Up Pull Rod-12/pk Nylon Gasket for Self-Closing Stem	12	\$6.00	PF-776-D	Bubbler Shank for Drinking Fountain		\$10.50
X400-AN	Assembly-12/pk	12	ψ0.00	781-A	Shank		\$15.00
X491-S	Klingersil Gasket-12/pk	12	\$10.50	XPF-782-D	Brass Spout Nut RC-2/pk	2	\$6.00
X491-U	Klingersil Gasket-12/pk	12	\$7.50	XPF-784-C	Spout Hose End Adapter CP-2/pk	2	\$6.00
G-508-C	Large Canopy Handle With Screw-Cold	1	\$11.00	X809	Packing #52AFT Material-10/pk	10	\$2.50
G-508-H	Large Canopy Handle With Screw-Hot	1	\$11.00	X814-BARP	Rubber Packing-10/pk	10	\$10.00
G-508-D	Large Canopy Handle With Screw-Diverter	1	\$11.00	X848-B	Felt Packing-10/pk	10	\$3.50
510	Escutcheon for Item No. 1177	1	\$7.10	X901-WNN	Seat Washer-25/pk	25	\$3.50
SU-511-A	1-11/16" Shelf Back Spout With Aerator	1	\$28.70	X904-N	Buna Seat Washer for Self-Closing Stem	6	\$1.65
K-512-02	Villager Lever Handle Kit	2	\$23.85		Assembly -6/pk		
K-512-15	Villager Lever Handle Kit With White Insert	2	\$23.00	X913-N G-913-A	Acrylonitrile Seat Washer-10/pk Coupling Nuts & Washers (2 Sets)	10 1	\$2.00 \$6.55
G-518-C	Tear Drop Handle With Screw-Cold	1	\$16.50		(Thinner Crowfoot Washer)		
G-518-H	Tear Drop Handle With Screw-Hot	1	\$16.50	G-914-SA	Coupling Nuts & Washers (2 Sets) (Thicker Crowfoot Washer)	1	\$7.00
G-520-W	Lever Laundry Faucet Handles Cold & Hot With Screws	1	\$4.95	X923*	Rubber Seat Washer-10/pk	10	\$7.00
521-B	Escutcheon	1	\$8.40	X936-A	Rubber Washer for Stand Pipe-6/pk	6	\$4.50
G-521-BWC*	3-Point Lever Handle With Screw-Cold	1	\$8.00	X940	Rubber Washer for Bubbler Head-10/pk	10	\$3.00
G-521-BWH*	3-Point Lever Handle With Screw-Hot	1	\$8.00	X940-TRN	Santoprene Washer-10/pk	10	\$3.50
G-521-BWD*	3-Point Lever Handle With	1	\$8.00	X944-N	Santoprene Washer-2/pk	2	\$1.50
G-321-BWD	Screw-Diverter		\$0.00	X945	Rubber Seat Washer-2/pk	2	\$3.50
G-523-C	Canopy Handle With Screw-Cold	1	\$6.00	X947-C	Rubber Washer-10/pk	10	\$4.00
G-523-H	Canopy Handle With Screw-Hot	1	\$6.00	X954-AN	Slip Joint Rubber Washer-10/pk	10	\$2.00
524-B	Escutcheon for Ledge Fittings	1	\$6.00	X977	Packing-10/pk	10	\$4.50
530	Escutcheon for Ledge Fittings (High Skirt) for Slow-Close Handle Use	1	\$5.50	990-L X991	Sponge Washer Rubber Washer for Centralift Lift & Turn	1	\$5.00 \$3.00
X700-KT	Brass Nipple for Item 0425 Push Button Gravity Faucet Only-2/pk	2	\$14.10		Bath Drain-4/pk		
PF-714-RT	Brass Shower Riser 22-1/2" for Exposed	1	\$154.70	X991-A X991-C	Rubber Washer-4/pk Rubber Washer for Trip Lever Bath	4	\$7.00 \$3.50
714-WT-02	Shower Shower Arm 6"	1	\$9.50	V991-C	Drain-4/pk	4	Φ 3.50
		I '	ψυ.υυ	1008-B	Stainless Steel Spring	1	\$2.50

**Will be obsolete when present stock is depleted

Note: Order by Number of Packs Required, Not by Individual Pieces

Part#	Description	QTY Per Pack	Price	Part#	Description	QTY Per Pack	Price
X1009-A	Spring for Self-Closing Stem Assembly	2	\$12.00	2056-SPT1109	Top Flange for 1109 Pop-up	1	\$5.00
DE 1012 I	-2/pk	4	¢20.00	G-2090-S	Spout Shank Trim Group	1	\$28.00
PF-1012-J	Spout Escutcheon for SU-257-JSA & SU-257-WSA (For 1172 1173 Series)	1	\$30.00	SU-2090-A	4-1/2" Blendo Widespread Spout With Aerator	1	\$123.00
1011-N	Escutcheon	1	\$7.50	SU-2090-AB	4-1/2" Blendo Widespread Spout With	1	\$122.50
1012-N	Spout Escutcheon	1	\$9.00		Aerator No Pull Rod Hole		
X1028-Y	Nylon Gasket-25/pk	25	\$2.50	G-2115-TP	Stopper for U-1109	1	\$7.50
X1035-SS	Shower Arm Flange-10/pk	10	\$25.00	2126-A	Rocker Arm for 1177	1	\$6.00
X1038-453	O-Ring for Stem Assembly-25/pk	25	\$4.00	X2133-210	Brass Flange for Leg Tub Faucet-2/pk	2	\$49.20
X1038-CRN*	O-Ring-25/pk	25	\$6.50	SU-2136-FA	Slant Back Spout With Aerator (For 1178)	1	\$74.00
X1038-IN	O-Ring for Shelf/Slant Back Lavatory Faucets Center Tee Use-10/pk	10	\$3.50	U-2170-AL	Hot Corner Body Valve Unit for Shelf Back Lavatory Faucet	1	\$61.50
X1038-KN	O-Ring Epdm Rubber-25/pk	25	\$7.00	U-2170-AR	Cold Corner Body Valve Unit for Shelf	1	\$61.50
X1038-W	O-Ring Buna N-10/pk	10	\$4.00		Back Lavatory Faucet	1	\$38.00
G-1043	4-Arm Handle W/Screw-Plain	1	\$10.10	U-2171-A	6" Center Tee w/ Rocker Arm for Shelf Back/Slant Back Lavatory Faucet		
X1043-B	Brass Washer-6/pk	6	\$4.00	SU-2775-R-02	Double-Joint Swing Spout	1	\$42.00
PF-1043-A	Push Button Cap for Glass Filler	1	\$3.50	SU-2806	Female Flange Adjustable 6-1/2" to	1	\$51.00
G-1043-C	Cylinder Sub-Unit with Gasket	1	\$26.60		9-1/2"		
X1043-FN	Nylon Washer-2/pk	2	\$1.50	SU-2807	Female Flange Adjustable 7-7/8" to 8-1/8"	1	\$34.60
SU-1043-S	Push Valve Stem With Diaphragm for Glass Filler	1	\$9.00	SU-2841-ARC	Female Flange Adjustable 3" to 13" With Integral Stops	1	\$82.00
X1043-T	Brass Washer for Stand Pipe-6/pk	6	\$2.50	SU-2841-S	Female Flange Adjustable 2-1/2" to	1	\$108.00
X1081-N	Brass Hex Nut-10/pk	10	\$2.00		8-1/2"		
PF-1090-J	Regulator Cap for Glass Filler (For 0323)	1	\$3.50	SU-2846	Male Flange Adjustable 7-7/8" to 8-1/8"	1	\$38.70
SU-1109	Pop-Up Drain Less Pull Rod Ball Lever Rod & Bracket	1	\$38.50	SU-2883	Deck Mount Flange for 0045 & 0046 Series Only	1	\$89.50
XSU-1548-BSP	Stem Assembly For Wash Machine Filler & Shower Valve-2/pk	2	\$36.50	G-2887	Wall Bracket with Nipples & Wood Screws	1	\$104.00
G-1548-ET	Stem Extension with Screw	1	\$33.00	2985-J	Cast Brass Centerpiece	1	\$29.70
X1549	Stem Bonnet for Wash Machine Filler &	2	\$19.50	SU-2923-A	5" Cast Spout With Aerator	1	\$69.50
	Single By-pass Shower Valve-2/pk			SU-2924-A	6-1/8" Swivel Tube Spout With Aerator	1	\$26.50
G-1588-CT U-1615-50RC	Stem & Diverter Bonnet Grp (K-3-DT) 2-1/2" Rigid Spout w/Hose End &	1 1	\$16.50 \$110.30	SU-2924-H-02	6-1/8" Swivel Tube Spout With Hose End Chrome Plated	1	\$26.50
	Vaccum Breaker For 0050 Service Sink			SU-2924-H-01	6-1/8" Swivel Tube Spout With Hose End Rough Brass	1	\$21.50
U-1615-54-02	Rigid Spout W/Hose End & Vacuum Breaker Include Adjuster Rod & Pin	1	\$186.50	SU-2929-01	6-1/4" Swivel Cast Brass Spout W/Hose End For Laundry Rough Brass	1	\$36.00
U-1615-54-04	Rigid Spout W/Hose End & Vacuum Breaker Include Adjuster Rod & Pin	1	\$139.00	SU-2987-DA	Guide for Hose & Spray	1	\$7.50
G-1748-88W	Swivel Spout Adapter	1	\$14.60	X3008-BP	Zink Die Cast Coupling Nut-4/pk	4	\$5.00
XG-1867-AL	Wheel Handle with X126-S Screw-2/pk	2	\$5.50	X3008-X	Brass Coupling Nut-2/pk	2	\$6.00
XG-1867-ALCP	Wheel Handle with X126-S Screw Chrome Plated-2/pk	2	\$17.50	G-3009-A	Strainer Group	1	\$34.00
X1875	1/2" IP Union Inlets for Rough Brass	2	\$6.00	SU-3026-B	Drain Shoe & Tube	1	\$41.00
X1875-C	Faucet Only-2/pk 1/2" Copper Sweat Union Inlets for	2	\$6.00	SU-3026-CDL	Drain Shoe & Tube Without Strainer Body	1	\$23.50
	Rough Brass Faucet Only-2/pk		φ0.00	G-3036-A	Centralift Strainer Group	1	\$61.35
X1876-BB	Coupling Nut for Rough Brass Faucet Only-2/pk	2	\$9.00	3034-1/2-02	Shower Head with Brass Shower Ball	1	\$17.90
				3042-A	Plunger for 1655	1	\$25.00

**Will be obsolete when present stock is depleted

Note: Order by Number of Packs Required, Not by Individual Pieces

Part#	Description	QTY Per Pack	Price	Part#	Description	QTY Per Pack	Price
3061-AZ1/2	1/2" IPS & Slip-on Combo Diverter Tub Spout	1	\$25.00	PF-7125-H	Brass Cap for Self-Closing-Hot	1	\$9.60
G-3113-6	Shower Head, Arm (6") & Flanges	1	\$30.50	X7133-AZ	Zinc Die Cast Locknut-10/pk	10	\$7.00
SU-3130-M	Wall Bracket Rod & Pin Group for	1	\$61.00	G-7233	Leg Mounting Group for Item 0468	1	\$35.00
30-3130-M	Service Sink Faucet		\$01.00	G-7234	Leg Mounting Group for Item 0469	1	\$59.00
G-3131	Wall Bracket Group	1	\$70.00	G-7237	Leg Mounting Group for Item 0470	1	\$23.30
3145-D	Brass Overim Tub Spout, 1/2" I.P.S.	1	\$62.50	G-7237-477	Leg & Wall Bracket Group (For 0477)	1	\$34.50
3154-Z	Zamak Overim Tub Spout, 1/2" I.P.S.	1	\$13.00	7255-M	Loose Key	1	\$3.00
G-3359-A	Strainer Plug	1	\$14.50	CS-13001C	Cross Handle-Cold	1	\$20.50
PF-3359-A	Brass Drain Plug For Bath Drains	1	\$10.00	CS-13001H	Cross Handle-Hot	1	\$20.50
SU-3359-A	Strainer Plug assembly With Plug Guide & Rocker Arm for Bath Drain	1	\$31.50	CS-13001P CS-13002C	Cross Handle-Plain	1	\$20.50 \$14.40
3362	Strainer Plug Body	1	\$30.00		Push Handle for 3127-Cold		
3364	Тее	1	\$65.50	CS-13002H	Push Handle for 3127-Hot	1	\$14.40
X4079-3/8	Brass Hex Locknut for Item 0425 Push Button Gravity Faucet Only-4/pk	1	\$11.50	CS-13003C	Push Handle for 0355, 0356, 0336, 3137-Cold	1	\$5.40
G-4147-C	Wrist Handle (4") With Blue Index Ring & Screw-Cold	1	\$31.50	CS-13003H	Push Handle for 0355, 0356, 0336, 3137-Hot	1	\$5.00
G-4147-H	Wrist Handle (4") With Red Index Ring & Screw-Hot	1	\$31.50	CS-13003P	Push Handle for 0355, 0356, 0336, 3137-Plain	1	\$5.40
G-4149-C	Wrist Handle (6") With Blue Index Ring & Screw-Cold	1	\$34.00	CS-13004C	Stem Assembly W/Centerpiece & Lever Vandal Proof Handle-Cold	1	\$113.30
G-4149-H	Wrist Handle (6") With Red Index Ring & Screw-Hot	1	\$34.00	CS-13004H	Stem Assembly W/Centerpiece & Lever Vandal Proof Handle-Hot	1	\$113.30
PF-5075-YP	Nut for Stand Pipe	1	\$6.00	CS-14001C	Lever Handle-Cold	1	\$45.00
G-5355-S	Rod Adjuster & Pin Group	1	\$10.50	CS-14001H	Lever Handle-Hot	1	\$45.00
SU-6024*	Ballcock Plunger	1	\$12.50	CS-14001P	Lever Handle-Plain	1	\$45.00
G-6905-GE	Yoke Adapter With Pin for Glass Filler	1	\$50.50	CS-14002C	Cross Handle-Cold	1	\$52.00
6910	Push Back Arm for Item No. 0395	1	\$46.00	CS-14002H	Cross Handle-Hot	1	\$52.00
G-6910-P*	Push Arm With Screw & Nut for	1	\$22.00	CS-14002P	Cross Handle-Plain	1	\$52.00
	Restaurant Glass Filler			CS-15001	Lever Handle	1	\$15.50
PF-6928-P	Self-Closing 4-Arm Handle	1	\$39.70	CS-19001C	Lever Handle-Cold	1	\$31.00
G-6928-V	Self-Closing 4-Arm Vandal Proof Handle With Set Screw	1	\$43.90	CS-19001H	Lever Handle-Hot	1	\$31.00
PF-6930	Hex Cap Nut for Glass Filler (For 0393)	1	\$18.90	CS-19002C	Lever Handle-Cold	1	\$28.90
SU-6965	Bubbler Body for 0364-L/0365-L/0366-L	1	\$68.00	CS-19002H	Lever Handle-Hot	1	\$28.90
SU-7071	Bubbler Body for 0366-HX8 & 0366-HX8WB	1	\$123.50	CS-19003C CS-19003H	Cross Handle-Cold Cross Handle-Hot	1	\$36.40 \$36.40
7074-L	Drain Plate Chrome Plated	1	\$18.50	CS-19004C	Cross Handle-Cold	1	\$33.50
7077	Bubble Arm	1	\$80.50	CS-19004H	Cross Handle-Hot	1	\$33.50
SU-7101-AF	Self-Closing Stem Assembly	1	\$10.50	CS-19005	Stem Assembly W/Centerpiece & Lever	1	\$54.50
PF-7114-P	Self-Closing Lever Handle	1	\$41.10		Handle W/Cap-Plain		
PF-7114-PS	Self-Closing Lever Handle With Hole for	1	\$45.30	CS-19006	Stem Assembly W/Centerpiece & 4-Arm Handle W/Cap-Plain	1	\$53.40
G-7114-V	Chain & Ring Self-Closing Lever Vandal Proof Handle	1	\$44.00	CS-22001	6-1/4" Tri-Arc Gooseneck Swivel Spout W/Aerator	1	\$68.00
G-7116-V	With Screw Self-Closing Lever Vandal Proof Handle	1	\$43.50	CS-23001	C' Style Spout W/Aerator	1	\$80.00
	With Screw		I	CS-23002	C' Style Spout W/Aerator W/Pop-Up Hole	1	\$90.50
PF-7125	Brass Cap for Self-Closing-Plain	1	\$9.60	CS-25001	4-1/8" Gooseneck Swivel Spout W/	1	\$32.50

**Will be obsolete when present stock is depleted

Note: Order by Number of Packs Required, Not by Individual Pieces

Part#	Description	QTY Per Pack	Price	Part#	Description	QTY Per Pack	Price
CS-42001	Spout Escutcheon	1	\$33.50	CS-49015	13/16"-27 Male Thread Vandal Proof Laminar 1.5 GPM Aerator	1	\$6.50
CS-42002	Easy Install Adapter for Chicago Faucet to Central Brass	1	\$35.20	CS-49018C	Handle Button-Cold	1	\$2.00
CS-42003	Easy Install Adapter for T & S Faucet to Central Brass	1	\$31.80	CS-49018H	Handle Button-Hot	1	\$2.00
CS-42004	Easy Install Adapter for Fisher Faucet to	1	\$39.80	CS-49018P	Handle Button-Plain	1	\$2.00
00 12001	Central Brass		\$00.00	CS-49019	Handle Screw	1	\$0.75
CS-43001	Mechanical Mixing Valve	1	\$58.50	CS-49020	Teflon Gasket	1	\$2.00
CS-43002	Thermostatic Mixing Valve (Complies With ASSE 1016 & 1070)	1	\$196.50	CS-49026	POM Spring Support Packing	1	\$3.60
CS-43003	Sensor Cable	1	\$34.50	CS-49027	POM Spring Support Packing For 1167/ 0031/ 0033 Series	1	\$3.10
CS-43004	18" Long 3/8" x 1/2" Flex Hose Connector	1	\$15.00	CS-53001	Mounting Kit for 2092	1	\$4.50
CS-43005	18" Long 1/4" X 1/2" Flex Hose	1	\$9.50	CS-53002	Mounting Kit for 2093, 2094	1	\$6.00
00 40000	Connector		ψ0.00	CS-53003	Mounting Tool for 2093, 2094	1	\$7.20
CS-43006	30" Long 3/8" X 1/2" Flex Hose Connector	1	\$9.50	CS-53004	Mounting Kit for 2095	1	\$9.00
CS-43007	Control Module Filter	1	\$3.00	CS-55001	Valve Mounting Kit	1	\$5.80
CS-43008	Ball Lever Rod Group for Item Nos. 1177	1	\$4.50	CS-63001	4" Cover Plate with Mounting Hardware	1	\$53.50
	& 1178			CS-63002	Hydro Generator With 1/2" Female inlet and Outlet threads	1	\$139.50
CS-43009	8" Center Tee w/ Rocker Arm for Shelf Back/Slant Back Lavatory Faucet	1	\$57.00	CS-63003	AC Power Adapter	1	\$36.00
CS-44001	Valve Escutcheon	1	\$20.60	CS-63004	Control Module	1	\$277.00
CS-44002	2-9/16" Cuttable Brass Nipple	1	\$4.00	CS-63005	Brass Pop-up Drain Assembly	1	\$40.50
CS-45001	Valve Escutcheon	1	\$12.90	XCS-44002	2-9/16" Cuttable Brass Nipple-10/pk	10	\$38.00
CS-45002	Pull Out Spray Head and Hose Kit for	1	\$40.50	XCS-45004	Retaing Ring 2/Pk	2	\$5.00
CS-45003	1130	1	\$15.50	XCS-45005	Retainer Nut 2/Pk	2	\$2.50
CS-45003	Hose Guide and Mounting Kit for 1130 Strain Plate With Weep Holes	1	\$15.50	XCS-45006	Gasket 5/Pk	5	\$1.00
CS-47001	Check Valve	2	\$5.50	XCS-45007	O-Ring 5/Pk	5	\$1.00
CS-47001	Drain Adapter 3/8" to 1-1/4"	1	\$5.50	XCS-49001	3/32" Allen Screw 10/Pk	10	\$1.00
CS-49003	Vandal Resistant 13/16"-27 Thread Male	1	\$13.50	XCS-49002	Red/Blue Indicator 10/Pk	10	\$2.00
CS-49004	0.5 GPM Spray Pattern Aerator Vandal Resistant 55/64"-27 Thread	1	\$12.50	XCS-53005	Mounting Screws for Control Module 4 Pairs	4	\$2.00
03-49004	Female 0.5 GPM Spray Pattern Aerator		\$12.50				
CS-49005	Vandal Resistant 13/16"-27 Thread Male 1.0 GPM Aerator	1	\$9.00				
CS-49006	Vandal Resistant 55/64"-27 Thread Female 1.0 GPM Aerator	1	\$7.00				
CS-49007	Vandal Resistant 13/16"-27 Thread Male 1.5 GPM Aerator	1	\$8.00				
CS-49008	Vandal Resistant 55/64"-27 Thread Female 1.5 GPM Aerator	1	\$6.50				
CS-49009	13/16"-27 Thread Male 0.5 GPM Spray Pattern Aerator	1	\$10.50				
CS-49010	55/64"-27 Thread Female 0.5 GPM Spray Pattern Aerator	1	\$9.50				
CS-49011	13/16"-27 Thread Male 1.0 GPM Aerator	1	\$3.50				
CS-49012	55/64"-27 Thread Female 1.0 GPM Aerator	1	\$4.00				
CS-49013	13/16"-27 Thread Male 1.5 GPM Aerator	1	\$4.50				
CS-49014	55/64"-27 Thread Female 1.5 GPM	1	\$3.50				

 $^{\ast\ast}\mbox{Will}$ be obsolete when present stock is depleted

Note: Order by Number of Packs Required, Not by Individual Pieces

TERMS & CONDITIONS

This price book has been prepared for the convenience of Central Brass' distributors and their customers and supersedes all previous Central Brass price schedules. The prices shown are the basis for distributor discounts and are not intended as resale prices. Possession of this price book by any person is not an offer to sell them, or anyone else, the goods listed herein at the prices shown.

SALES POLICY

All prices within this catalog are subject to change without notice. Goods which differ in any material respect, such as size or finish, from the goods as illustrated and described in Seller's literature are subject to special prices. Central Brass may, at its discretion, discontinue, modify or change any product listed in its catalog without prior notice.

SALES TAX

All merchandise is sold to customers for resale. Customers assume full responsibility for all taxes or other assessments imposed by any government agency. All customers must furnish a valid resale or tax exemption number.

WARRANTY

Central Brass products are warranted to the original consumer purchaser. Please refer to the warranty enclosed with each Central Brass product for specific details. Additional copies are available upon request.

RETURNED GOODS

Product MAY NOT be returned without prior inspection and written authorization from a Central Brass representative. An approved Returned Goods Authorization must accompany all returns. A handling charge of 50% will be assessed against any returned product without prior authorization. Credits will be issued based on the established purchase price less any applicable transportation, handling and restocking charges. Returns of discontinued products or products determined to be in non-resalable condition are not accepted and will be issued credit at scrap value only. Credits must be taken within six months of date of issue.

CLAIMS

Claims for shortage of goods must be presented within 5 days from the date of receipt of shipment and must state the packing slip number applicable to the claim. Any claim not so presented will be conclusively deemed waived.

TERMS & CONDITIONS

centralbrass.com





1277 Heil Quaker Blvd. La Vergne, TN 37086

🕻 (800) 321-8630 🛛 📫 (800) 338-9414 🛛 🔀 service@centralbrass.com